# ideas for


## **Eco-POWER METER**

Simple Watt-Hour Meter KW4S

On the lookout for wasted electricity!

Now even more powerful

with communication function and easy PLC connection!











Elevator





Constant-temperature oven

For maintenance and control in applications involving energy









Keeping a watchful eye.

saving and environmental protection



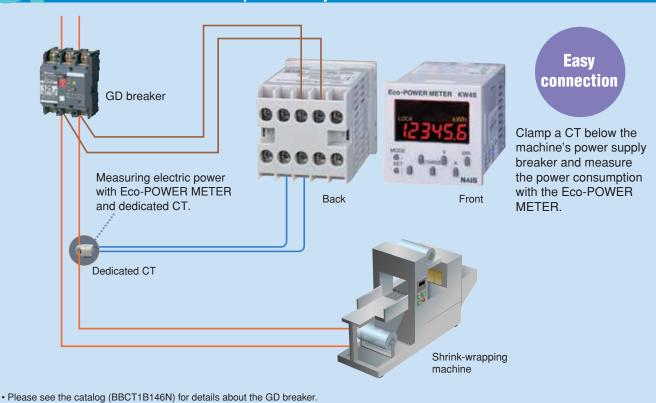
**Eco-POWER METER KW4S** ARCT1B247E '05.1

New

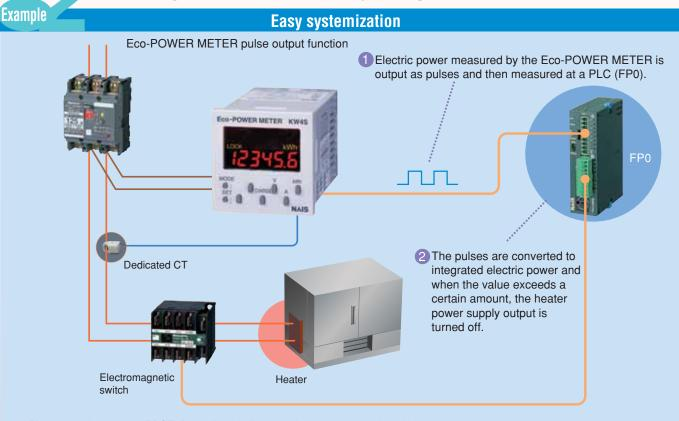
# Example

### **Electric power measurement for individual equipment and machines**

### Measure electric power easily with Eco-POWER METER.

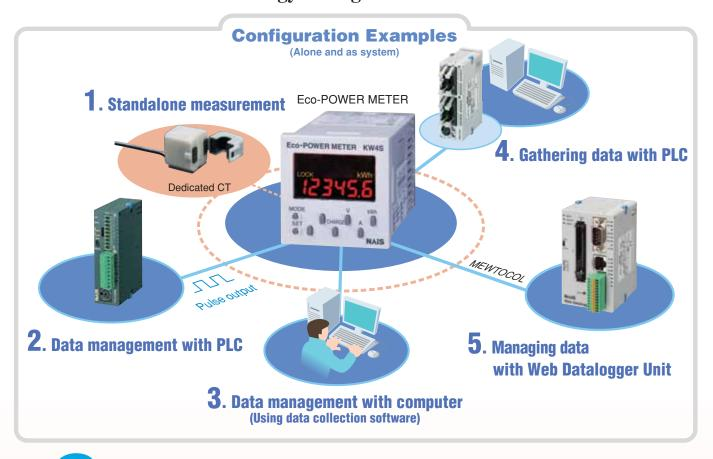


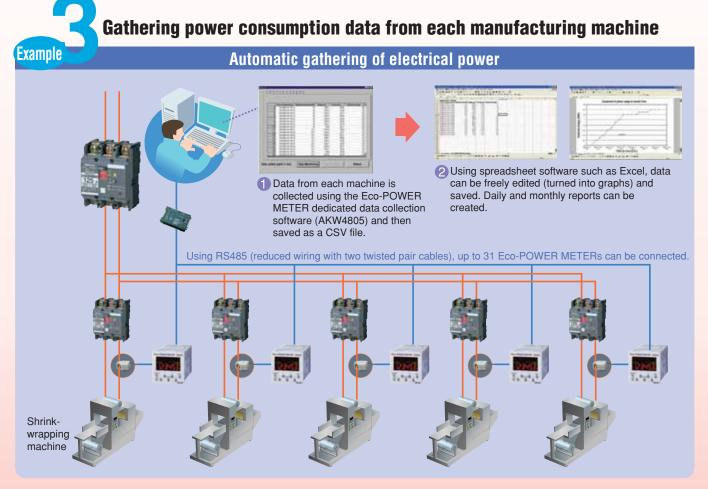
### Alarm output when heater is ready for replacement



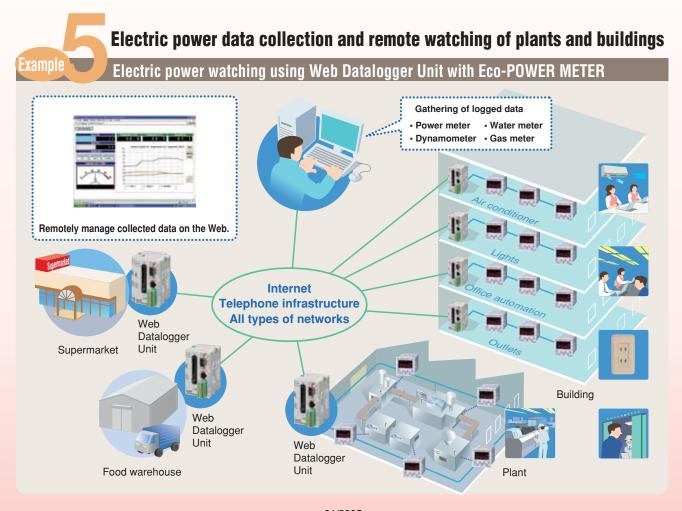
• Please see the catalog (BBCT1B135) for details about the electromagnetic switch.

### Always on the lookout for wasted electricity, Eco-POWER METER is there to assist in the energy-saving activities of all customers.






# Electric power watching in manufacturing lines Electric power watching using PLC with Eco-POWER METER Email function also included Have your mobile phone notified by email if there is a significant increase in electric power usage. Using RS485 (reduced wiring with two twisted pair cables), up to 99 Eco-POWER METERs can be connected. Pie graph Line graph



### System Diagram



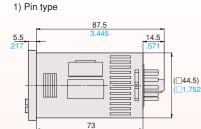
- Please see the catalog (ARCT1E208E) for details on the Web Datalogger Unit.
- Please see the "FP series Programmable Controllers" catalog (ARCT1B230E) for details on the FP-e and FP0 PLC.

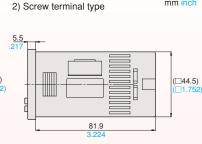
### **Dimensions**

### ●Eco-POWER METER KW4S

Display: Integrated electrical energy, Voltage, Current and Electricity charge







mm inch

### Types and Specifications

### Types

- 1 1 1 1 1 1 1 1 1 1 1 1 1 1 1 1 1 1 1					
		Current	Changes		
Features added	Communication protocol	Only dedicated protocol	Dedicated protocol and MEWTOCOL		
	Station number setting	1 to 31	1 to 99 (Note)		
Change	Communication format setting	Setting start → Communication format change	Setting start $\rightarrow$ Protocol switch (dedicated or MEWTOCOL) $\rightarrow$ Communication format change		
	Instruction Manual	_	Above content and communication procedure added.		

Note: You must use 1 to 31 when selecting the dedicated protocol (Eco-POWER METER data collection software: AKW4805).

### Communication specifications

Interface		Conforming to RS485		
Protocol		Our method		
Isolation status		Isolated with internal circuit		
No. of connected units		99 units*		
Transmission distance		1,200m		
Transmission speed (Baud rate)		2,400, 4,800, 9,600, 19,200 bps (In each setting mode, settings can be made with front panel keys.)		
Transmission data format	Data length	7-bit/8-bit (In each setting mode, settings can be made with front panel keys.)		
	Parity	Not available/Odd/Even (In each setting mode, settings can be made with front panel keys.)		
	Stop bit	1 bit (Fix)		
Communication method		Half duplex		
Synchronous method		Start-stop synchronous method		
Terminating resistor		Approx. 120Ω (internal)		

### MEWTOCOL-COM commands

The Eco-POWER METER supports five commands.

WD: Data area write command

MD: Monitor data save and save reset command

MG: Monitor execute command

RT: Status read command

\*We recommend the SI-35 of Lineeye Co., Ltd., for the RS485 converter on the PC side. (When using SI-35, FP2-CB485 (for FP2-MCU), FPΣ (COM3 and COM4) or FP-e, the maximum number you can connect is 99. When using with devices other than these, the maximum number will be limited to 31.)

### **KW4S Eco-POWER METER**

### 1. Electricity meter that acts like an industrial component (DIN size: 48×48)

Eco-POWER METER is both compact and inexpensively priced. It is easy to install on your existing equipment and machinery.

### 2. Digitally display integrated electrical energy and electricity charges

You can digitally display integrated electrical energy, voltage, current, and electricity charges. This is handy for managing energy-saving.

### 3. Log and track data of integrated electrical energy usage

It is easy to load the power usage pulse output into a PLC or counter.

### 4. Centrally manage integrated electrical energy, voltage, and current

Adopts the RS485 for communication specification. This allows you to log data (integrated electrical energy, voltage, and current) from up to 99 units on a PC and PLC.





**Eco-POWER METER** 

Product name	Phase and wire system	Rated input	Current transformer	Terminal type	Part No.
	Single-phase two-wire system Single-phase three-wire system Three-phase three-wire system	100 to 120/ 200 to 240V AC	Dedicated CT type	Screw terminal	AKW4111
Eco-POWER METER Main unit				11-pins	AKW4211
200 T OWEIT METER Wall all			Commercial CT type	Screw terminal	AKW4121
				11-pins	AKW4221
Dedicated current transformer (CT)	Only used for AKW4111, AKW4211				AKW4801
Data collection software for Eco-POWER METER					AKW4805

### KC2S Eco-COUNT METER/KE2S Eco-HOUR METER

### 1. Easy to install on existing machinery

Just attach the dedicated CT to your existing cables. There is no need to install any additional cabling.

### 2. Built-in battery

Product types

The built-in battery allows the units to be installed anywhere.

### 3. Economically priced

### 4. Compact size doesn't take up space (DIN 24 x 48)

Easy to install even in cramped spaces.

### 5. Two installation methods available (Separate models)

Two installation methods are available: The extremely easy-to-use one-touch installation, and the installation frame installation, used for timers/counters (protective construction IP66). Select the installation type that suits the location.

### 6. Letter's height is 8.7 mm

A large LCD panel is used, with a highly legible 8.7 mm letter's height.

### 7. Conform to CE marking (EMC directive)



**Eco-COUNT METER** 

**Eco-HOUR METER** 

### Product types

### KC2S Eco-COUNT METER

Product Name	Installation type	Front reset	Measurement count range	Part No.
Eco-COUNT METER main unit*1	Installation frame type*2	Available	0 to 99999999	AKC2421
ECO-GOONT WETER Main unit	One-touch installation type	Available		AKC2621
Intermediate power cable*3			AKE2811	

### KE2S Eco-HOUR METER

Product Name	Installation type	Front reset	Measurement count range	Part No.
Eco-HOUR METER main unit*1	Installation frame type*2	Available	0 to 99999.9h	AKE2421
ECO-HOOK WETER Main unit	One-touch installation type			AKE2621
Intermediate power cable*3				AKE2811

Notes: 1. Eco-HOUR METER (AKE2421/AKE2621) is a product package consisting of the main unit, an exclusive use current transformer (CT), and trunk cable.

2. Only the installation frame installation type includes rubber gasket and installation frame.

3. The maximum allowable current of the intermediate power cable is 15 A.

These materials are printed on ECF pulp.

These materials are printed with earth-friendly vegetable-based (soybean oil) ink.



Please contact

### Matsushita Electric Works, Ltd.

**Automation Controls Business Unit** 

- Head Office: 1048, Kadoma, Kadoma-shi, Osaka 571-8686, Japan
- Telephone: +81-6-6908-1050 Facsimile: +81-6-6908-5781

http://www.nais-e.com/



All Rights Reserved © 2005 COPYRIGHT Matsushita Electric Works, Ltd.

ARCT1B247E 200501-3YT

Specifications are subject to change without notice

Printed in Japan.