# 7012FX2 Industrial Ethernet Switch

N-Tron Networking Series



# **Description** Managed Industrial Ethernet Switch

#### PRODUCT FEATURES

- · Eight 10/100BaseTX RJ-45 ports
- · Two 100BaseFX ports, ST or SC style
- · Two SFP gigabit ports
- -40°C to 70°C operating temperature
- · Onboard temperature sensor
- · ESD and surge protection diodes on all ports
- · Auto-sensing 10/100BaseTX, duplex, and MDIX
- Store-and-Forward technology
- Rugged DIN-rail enclosure
- Redundant power inputs (10-49VDC)

#### FULLY MANAGED FEATURES

- · SNMP v1, v2, v3 and web browser management
- · Configuration backup via optional SD card
- · Detailed ring map and fault location charting
- N-Ring<sup>™</sup> technology with ~30ms healing
- N-Link<sup>™</sup> redundant N-Ring coupling
- N-View<sup>™</sup> OPC monitoring
- RSTP IEEE 802.1D
- · IGMP auto-configuration
- · 802.1Q tag VLAN and port VLAN
- 802.1p QoS, port QoS, and DSCP
- EtherNet/IP<sup>™</sup> CIP messaging
- · LLDP (Link Layer Discovery Protocol)
- Trunking and port mirroring
- 802.1d, 802.1w, 802.1D RSTP
- DHCP server, option 82 relay, option 61, IP fallback
- · Local port IP addressing
- · Port security—MAC address-based





#### BUILT FOR EXTREME CONDITIONS

The compact N-TRON® 7012FX2 fully-managed industrial Ethernet switch is ideal for industrial and utility applications that demand extreme performance under harsh conditions. Housed in a rugged industrial metal enclosure, the switch offers a powerful combination of eight 10/100BaseTX copper ports, two 100Base fiber ports, two SFP gigabit ports, and redundant power inputs for robust network support. The device boasts exceptional MTBF and extended tolerances to shock, vibration, temperature fluctuations and noise—common elements in factory floor control networks, utilities, wastewater treatment, wind turbines, rail car, intelligent traffic control and transportation applications.

#### ADVANCED RING TECHNOLOGY

Advanced N-Ring technology provides expanded capacity, detailed fault diagnostics, and fast ~30ms healing time for N-TRON-based rings. The integrity of the ring is continually checked by sending heart beat packets around the network. If an error is detected, the ring converts to a linear topology within ~30ms and communication is immediately restored. A detailed ring map and fault location chart may be accessed by the ring manager's web browser or the OPC server. Each N-Ring accommodates up to 250 fully-managed N-TRON switches. To establish redundancy, N-Link technology easily connects multiple N-Rings, creating additional pathways to critical applications and increasing overall resiliency.

#### MONITORING OPTIONS

N-TRON provides multiple tools to monitor the 7012FX2. The robust web-based interface provides a convenient dashboard to view and configure switch options, as well as monitor network traffic, alarms, and trend information. For tightly controlled environments, N-View OPC server software easily combines with HMI control and monitoring applications to form a complete surveillance solution for N-View-enabled switches. The iSNMP Software Suite is also available for link and status monitoring. For local monitoring, each switch features configurable LEDs to indicate power failure and N-Ring status.

#### EASY TO USE

The 7012FX2 features auto-sensing and auto-configuring 10/100BaseTX ports. Each copper port automatically negotiates for maximum speed and performance but can be hardcoded through the user interface. A high-speed processor allows wire speed capability on all ports simultaneously.

### **SPECIFICATIONS**

#### Switch Properties

Number of MAC Addresses: 8000 Aging Time: Configurable Latency (typical): 2.6 µs Switching Method: Store-and-Forward

#### Case Dimensions

Height: 4.3" (10.8 cm) Width: 3.1" (7.9 cm) Depth: 4.6" (11.5 cm) Weight (maximum): 1.4 lbs (0.64 kg) **DIN-Rail Mount: 35mm** 

#### Electrical

Redundant Input Voltage: 10-49VDC (regulated) Input Current (max): 525mA@24VDC BTU/hr: 44@24VDC N-TRON Power Supply: NTPS-24-1.3 (1.3A@24V)

#### Environmental

Operating Temperature: -40°C to 70°C Storage Temperature: -40°C to 85°C Operating Humidity: 5% to 95% (non condensing) Operating Altitude: 0 to 10,000 ft.

Shock and Vibration (Bulkhead Mounted) Shock: 200g@10ms Vibration/Seismic: 50g, 5-200Hz, triaxial

Reliability MTBF: >2 million hours

Network Media 10BaseT: ≥Cat3 cable 100BaseTX: ≥Cat5 cable 1000BaseT: ≥Cat5e cable

#### Connectors

10/100BaseTX: Eight (8) RJ-45 copper ports 100BaseFX: Two (2) SC or ST fiber duplex ports 1000BaseT: Up to two (2) RJ-45 gigabit copper ports 1000BaseSX: Up to two (2) LC duplex gigabit fiber ports

**Recommended Wiring Clearance** Top: 1" (2.6 cm) Front: 4" (10.2 cm) Side: 1" (2.6 cm)

#### 100 mb Fiber Transceiver Characteristics

Fiber Length	2km*	15km**	40km**	80km**
TX Power Min	-19dBm	-15dBm	-5dBm	-5dBm
RX Sensitivity Max	-31dBm	-31dBm	-34dBm	-34dBm
Wavelength	1310nm	1310nm	1310nm	1550nm

\* Multimode Fiber Optic Cable \*\* Singlemode Fiber Optic Cable

#### SFP Gigabit Fiber Transceiver Characteristics

Fiber Length	550m for 50/125µm 275m @62.5/125µm*	10km**	40km**	80km**
TX Power Min	-9.5dBm	-9.5dBm	-2dBm	0dBm
RX Sensitivity Max	-17dBm	-20dBm	-22dBm	-24dBm
Wavelength	850nm	1310nm	1310nm	1550nm
Assumed Fiber Loss	-3.5 to 3.75 dB/km	-0.45dB/km	-0.35dB/km	-0.25dB/km

\* SX Fiber Optic Cable \*\* LX Fiber Optic Cable

Designed to comply with

• IEEE 1613 for electric utility substations

NEMA TS1/ TS2 for traffic control

#### Regulatory Certifications



E214222 Industry Canada ICES-003 Issue 3



Further information regarding this product's regulatory conformity can be found on the N-TRON website at www.n-tron.com/tech\_docs.php

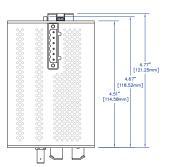
## ORDERING INFORMATION

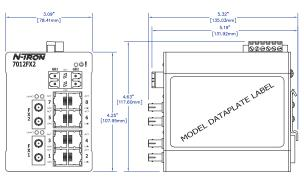
PART NUMBER	DESCRIPTION
7012FX2-XX	12-port (8 10/100BaseTX, 2 100BaseFX Fiber, and 2 SFP Mini-GBIC Gigabit Fiber Expansion Ports) switch
7012FXE2-XX-YY	12-port (8 10/100BaseTX, 2 100BaseFX Fiber, and 2 SFP Mini-GBIC Gigabit Fiber Expansion Ports) switch
NTSFP-TX	Optional SFP (mini-GBIC) transceiver with one 1000BaseT GB copper port
NTSFP-SX	Optional SFP (mini-GBIC) transceiver with one 1000BaseSX multimode GB fiber optic port
NTSFP-LX-ZZ	Optional SFP (mini-GBIC) transceiver with one 1000BaseLX singlemode GB fiber optic port
NTCD128	Optional configuration card for backup/restore
NTPS-24-1.3	N-TRON DIN-rail power supply (1.3 amp@24VDC)
CPMA-2	Compact panel mount (factory installed option)
URMK	Universal rack mount kit

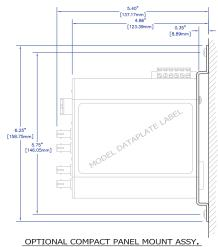
Where: XX = ST or SC connector

YY = 15, 40, or 80 for singlemode, blank for multimode

ZZ = 10, 40, or 80 for GB singlemode (If SFP transceiver is not specified at the time of purchase, slots will remain blank with covers) E = Singlemode







OPTIONAL COMPACT PANEL MOUNT ASSY. ( P/N: CPMA-2 )



www.redlion.net

Connect. Monitor. Control.

Americas sales@redlion.net

Asia-Pacific asia@redlion.net

Europe Middle East Africa europe@redlion.net

+1 (717) 767-6511

As the global experts in communication, monitoring and control for industrial automation and networking, Red Lion has been delivering innovative solutions for over forty years. Our award-winning technology enables companies worldwide to gain real-time data visibility that drives productivity. Product brands include Red Lion, N-Tron and Sixnet. With headquarters in York, Pennsylvania, the company has offices across the Americas, Asia-Pacific and Europe. For more information, please visit www.redlion.net. Red Lion is a Spectris company.