

UniOP eTOP05C

The eTOP05C is a cost-effective HMI device with touchscreen interface and 5.6" monochrome LCD display with 16 shades of grey. The enhanced graphical capabilities compared to the basic eTOP05 make it the ideal choice for demanding applications on a limited budget. The integrated 10/100 Ethernet interface makes connectivity in complex control systems much more efficient.



- 5.6" monochrome display
- 16 grey levels
- 1/4 VGA (320x240 pixel) resolution
- Resistive touchscreen
- 10/100 Ethernet interface
- USB port
- Connection to industrial bus systems (requires optional plug-in modules)
- 64 MB internal user memory

Highlights

The eTOP HMI panels are part of the UniOP family of touchscreen products. All of the eTOP products support the rich common functionalities of the UniOP operator panels:

- Powerful and intuitive programming with the UniOP Designer 6 software
- Support of more than 150 communication drivers for industrial devices
- Built-in Ethernet port for connection to field devices as well as programming the HMI from Designer.
- USB host port for the connection of flash drives. Flash drives can be used for application upgrade as well as firmware upgrade of the device
- Optional plug-in modules for fieldbus systems and networks (Profibus DP, CANopen, DeviceNet, Interbus, KNX)
- Dual-driver communication capability
- Vector graphic capabilities including the support of multiple layers and object transparency.
- Display dynamic data in numerical, text, bargraph, analog gauges and graphic image formats
- Data acquisition and trend presentation.
 Trend data can be transferred to an host computer using the Ethernet connection.

- Recipe data storage. Recipe data can be transferred to an host computer using the Ethernet connection or copied to flash drives via USB connection.
- Multilanguage applications. The number of runtime languages is limited only by the available memory. All text information in the application can be exported in Unicode format for easier translation.
- Powerful macro editor to configure touchscreen operation
- Alarms and historical alarm list. Alarm and event information can be printed or transferred to an host computer.
- Eight level password protection.
- Report printing to serial printer. Reports are freely configurable using Designer.
- Ethernet-based UniNet network to share data between UniOP HMIs and to serve data using UniNet OPC Server.

tn252-2.doc - 4.08.2008 UniOP eTOP05C

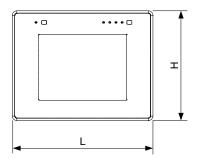


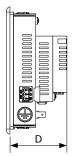
Technical Data			
Display Type Resolution Active display area Colors Backlight Brightness Dimming	Monochrome LCD, 16 grey levels 1/4 VGA, 320x240 pixel 121x91 mm (5.6"diagonal) - White LED 60 cd/m² typ. No	UniNet network Alarms Event list Password Hardware RTC Screen saver Buzzer	Client/Server 1024 1024 Yes Yes, battery back-up Yes Yes, audible feedback for touch screen
Front panel Touch screen Function keys System keys	64 MB internal Flash Optional removable 32/64 MB SSFDC memory card Analog resistive 1	Ratings Power supply voltage Current consumption Fuse Weight Battery	24 V DC (18 to 30 Vdc) 0.8A at 24Vdc(max.) Automatic Approx 1.4 Kg 3 V 285 mA Lithium, non rechargeable, user replaceable, RENATA model CR2430. Replace with same component or equivalent.
User LED's System LED's Interfaces PC/Printer port PLC port Ethernet port USB port Aux port (fieldbus)	Yes, RS-232 RS-232, RS-485, RS-422, 20 mA Current Loop 10/100 Mbit Host version 1.1 (1) Yes, with optional modules	Environmental Conditions Operating temperature Storage temperature Operating and storage humidity Protection class	0 to 50 °C -20 to +70 °C 5 – 85 % RH non-condensing IP65 (front panel) IP20 (rear)
DX port (video input) Serial programming speed Local I/O	No 9600 – 38400 bps	Dimensions Faceplate LxH Cutout AxB Mounting depth D	187x147 mm (7.36x5.79") 176x136 mm (6.93x5.35 ") 67 mm (2.63")
Functionality Vector graphics Dual driver capability Video input Data acquisition and trends Recipe memory	Yes Yes No Yes Yes. Flash memory storage limited only by available memory (11)	Approvals CE	Emission EN 61000-6-4 Immunity EN 61000-6-2 for installation in industrial environments

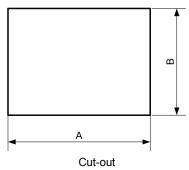
Note 1: operation of the built-in USB interface and recipe storage to flash memory require an appropriate firmware version and use of Designer 6.07 or higher.



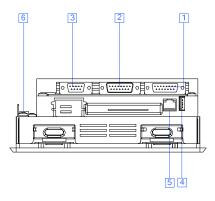
Dimensions







Connections



- 1 PC/Printer Port
- 2 PLC Port
- 3 Aux Port
- 4 USB Port
- 5 Ethernet Port6 Power Supply

Ordering Information

eTOP05C-0045 PROT-03 5.6" 1/4 VGA monochrome touchscreen with Ethernet interface Disposable protection foil for 5.6" eTOP touch panels (10 pieces)



Tn252 Ver. 1.2

Copyright © 2007, 2008 Sitek S.p.A. - Verona, Italy

Subject to change without notice

The information contained in this document is provided for informational purposes only. While efforts were made to verify the accuracy of the information contained in this documentation, it is provided "as is" without warranty of any kind.

www.uniop.com

tn252-2.doc - 4.08.2008 UniOP eTOP05C