UniOP ePAD03 and ePAD04

Compact low-cost HMI with graphic display. The ePAD03 and ePAD04 panels are defining a new standard for entry-level HMI products. They are the ideal replacement for the successful MD00 Series.

Highlights

- Monochrome graphic display 120x32 pixels
- Downloadable fonts
- Scalable text
- 4 user programmable function keys with slide-in legends
- 5 user programmable LED indicators
- Dual-driver communication
- Connection to industrial bus systems and Ethernet with optional modules
- IP65 front panel protection



The ePAD03 and ePAD04 HMI panels are compact low cost products yet extremely rich in functionality The products support the rich common functionality of the UniOP operator panels:

- Powerful and intuitive programming with the UniOP Designer software
- Dual-driver communication capability,
- Scalable fonts for effective presentation of information.
- Support of more than 130 communication drivers for industrial devices
- Optional modules for fieldbus systems (Profibus DP, DeviceNet, CANopen, Interbus) and Ethernet
- Display data in numerical, text and bargraph format
- Dynamic graphic objects
- Recipe data storage
- Keyboard macro editor
- Alarms and historical alarm list
- Eight level password protection

The ePAD03 and ePAD04 are the ideal replacement for panels of the MD00 Series. They generally outperform the equivalent products and can be used in all cases except when the 20 mA current loop interface is needed.



Technical Data

	ePAD03	ePAD04
Display	Monochron	
Backlight	LCI	
Graphic resolution	120x	
Active display area	70x21	
Rows/columns	4x2	-
Scalable fonts	Ye	_
User definable characters	256	_
	Softw	
Contrast regulation	Softw	rate
Memory		
User memory	512 H	KΒ
User memory expansion	-	
Front panel	4 24 121	. 1 1
Function keys	4, with slide-in legend	
System keys	7	
Touch screen	-	
User LED's	5	
System LED's	4	
Connections		
PC/Printer port	No	
PLC port	RS-232, RS-422, RS-485	
Aux port (fieldbus and Ethernet	Yes, requires op	-
connection)	res, requires op	Honar module
Programming speed	9600 ÷ 38400 bps	9600 bps
Trogramming speed	7000 : 30400 брз)
Functionality		
Number of variables per page	Unlim	ited
Dual-driver capability	Yes	-
Recipe memory	16 KB	-
UniNet network	Server/Client	Client
Alarms	1024	1024
Event list	256	-
Alarm info page	Yes	
Password	Yes, 8 levels	
Battery	CR2430 (3V 270mA Lithium),	<u>-</u>
Buttery	non rechargeable, user	
	replaceable. Replace with same	
	type or equivalent compatible	
	with the operating temperature	
H DTC	of the product	
Hardware RTC	Yes	-
Screen saver	-	
Buzzer	-	
Power supply voltage	18 ÷ 30 VDC	
Max power consumption		
Fuse	Overcurrent protection device	
ALIDIN 0 a	venue de la malle - 51370 Saint Brice Coi	raallaa

AUDIN - 8, avenue de la malle - 51370 Saint Brice Courcelles Tel : 03.26.04.20.21 - Fax : 03.26.04.28.20 - Web : http://www.audin.fr - Email : info@audin.fr



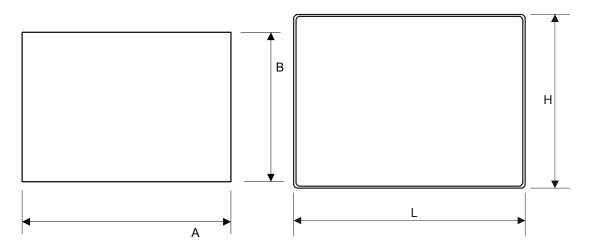
	ePAD03	ePAD04
Weight		
Operating temperature	0 ÷ +	50 °C
Storage temperature	-20 ÷	+70 °C
Operating and storage humidity	5 ÷ 85 % RH r	non-condensing
Protection class	IP65 (fro	ont panel)

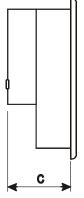
The product is designed for installation in industrial environments in compliance with the regulations:

Emitted interference EN 50081-2, 1993 Noise immunity EN 61000-6-2, 2000

Front Dimensions and Cutout

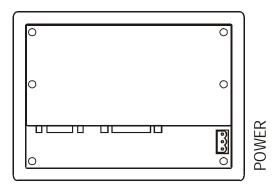
Faceplate LxH	149x109 mm	5.86"x4.29"
Cutout AxB	136x96 mm	5.35"x3.78"
Cutout depth C	53 mm	2.08"
Max panel thickness	5 mm	0.19"







Connections



AUX PORT PLC PORT

The product is compatible with standard TCM and SCM modules.

To access the slot for the modules you will have to remove the rear cover of the product

The standard programming cable CA114 can be used with this product if a 15-pin female-female gender changer is used on the PLC Port.

The backup battery in the ePAD03 is accessible for replacement after removing the rear cover.

Indicators and keypad

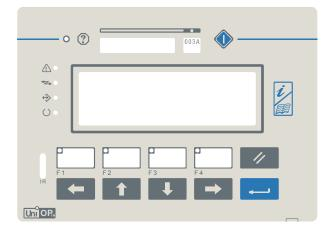
There are several dedicated LED indicators on the front panel of the unit. Functionality is described in the table below.

Elements not listed in the table are reserved for future use.

LED	Color	Status	Meaning	
?	red	OFF	No hardware problem detected	
		BLINK	Battery low	
		ON	Hardware fault	
	green	OFF	No key pressed and no touch cell active	
		ON	Key pressed or touch cell active (visual feedback)	
O	green	OFF	Hardware fault	
		ON	Unit in operation	
₹.	green	BLINK	Communication error	
		ON	Communication OK	
\triangle	red	OFF	No alarms	
		BLINK	Alarm requires acknowledgment	
		ON	Alarm active	
↔	green		May be user controlled as LED number 65 using the Macro	
			Editor. Turns ON when recipe/event backup is being	
			performed.	

The layout of the front panel is shown in the figure below.





The RDA mapping of LED indicators is shown in the table below.

RDA Bit	LED on Key
L1	F1
L2	F2
L3	F3
L4	F4

The RDA mapping of all keys is standard.

The service area at the top of the product includes also two buttons.

Button	Description
?	User programmable with the Keyboard Macro Editor. Not available in RDA. Designer 6.01 or higher is required.
	Reserved for future use

Function keys F1 to F4 have a slide-in legend. Legend strips in laser printable form are available as accessories.



Ordering Information

ePAD03-0046 ePAD04-0046 R-PRINT2298 Compact low-cost HMI with graphic display and Real Time Clock Compact low-cost HMI with graphic display

Printable legends (5 A4 foils, 8 sets of legend per foil)

Tn187

Copyright © 2003 Sitek S.p.A. Italy

Subject to change without notice.

The information contained in this document is provided for informational purposes only. While efforts were made to verify the accuracy of the information contained in this documentation, it is provided "as is" without warranty of any kind.

www.exor-rd.com

AUDIN - 8, avenue de la malle - 51370 Saint Brice Courcelles Tel : 03.26.04.20.21 - Fax : 03.26.04.28.20 - Web : http: www.audin.fr - Email : info@audin.fr