

VISIOII

Vision sensors Smart cameras High-end cameras



Tasks



Positioning locates objects and provides information about their coordinates for robot guidance, for example.



Measuring determines object dimensions like length, width, height, area or volume.



Inspection verifies product quality by checking the object for correct shape, completeness or other defects.



Reading decodes 1D, 2D or stacked codes and reads text.

Your industry in our focus








Beverages



Electronics



Solar







Pharma and Cosmetics



Storage and Conveyer



Traffic

Products

Chapter		Product family	Page	Technol	ogy	Main tas	sks			Color inspec- tion	Maximum resolution	Fieldb	ous/inc	lustrial	netwo	rk and բ	orotoco	ols				Main i	industı	ries					
													Ether	net	t/IP	F	Ь	CAN I	sor	US DP		tive	ges	nics ar		a and iics	and		
				2D	3D	Position y!	Inspect	Measure	Read OC R			Serial	TCP/IP	FTP	EtherNet/IP	EtherCAT	PROFINET	CANopen	CSN (SICK CAN sen network)	PROFIBUS DP	USB	Automotive	Beverages	Electronics and Solar	Food	Pharma and Cosmetics	Storage and Conveyer	Traffic	
		Inspector	E-46	•		•	•	•			640 px x 480 px		٠	•	•	•						•	•	•	٠	•	•		
Ε	Vision	LECTOR®62x	E-52	•					•		752 px x 480 px	•	•	•	•	•	•	•	•	•	•	•	•	•	•	•			Е
5		LECTOR®65x	E-64	•					•		2,048 px x 2,048 px	•	٠	•	•		•		•	•	•	•			٠	•	•		
		CVS2	E-70	•			•			٠	208 px x 236 px x 3 px (RGB)	٠										•	•	•	•	•			
Ę	Smart	IVC-2D	F-98	•		•	•	•	•		1,600 px x 1,200 px	•	٠		•							•	•	•	٠	•			F
F	Sm	IVC-3D	F-100		•	•	•	•	•		1,536 px (3D)	•	٠		٠							•	•	•	•	٠			
C	h-end neras	Ranger	G-114		•	٠	•	•		٠	1,536 px (3D) 3,072 px (grey) 3,072 px (color)	•	•									•		•	•	•		•	C
G	High	Ruler	G-118		•	٠	•	•			1,536 px (3D) 1,536 px (grey)	٠	٠									•			٠			•	G

		General information About SICK	A
	LECTOR CONT.	Vision technologies	В
		Typical applications	C
		SICK as a vision systems provider	D
Position Inspect Measure Read Read Read Read Read Read		Vision sensors Inspector, LECTOR®62x, LECTOR®65x, CVS2	E
Position y: Measure Read	SICK	Smart cameras IVC-2D, IVC-3D	F
Position Inspect Measure Measure Measure	Courselles Tel 102 26 04 6	High-end cameras Ranger, Ruler	G



We deliver "Sensor Intelligence."

SICK sensor solutions for industrial automation are the result of exceptional dedication and experience. From development all the way to service: The people at SICK are committed to investing all their expertise in providing with the very best sensors and system solutions possible.

A company with a culture of success

Over 5,800 people are on staff, with products and services available to help SICK sensor technology users increase their productivity and reduce their costs. Founded in 1946 and headquartered in Waldkirch, Germany, SICK is a global sensor specialist with nearly 50 subsidiaries and representations worldwide. Our exemplary corporate culture fosters an optimum

work-life balance, thus attracting the best employees from all over the world. SICK is one of the best employers – we have been among the winners of the prestigious German "Great Place to Work" award for many years in succession.



A-4 VISION | SICK 8015547/2013-05-06

Innovation for the leading edge

SICK sensor systems simplify and optimize processes and allow for sustainable production. SICK operates at many research and development centers all over the world. Co-designed with customers and universities, our innovative sensor products and solutions are made to give a decisive edge. With an impressive track record of innovation, we take the key parameters of modern production to new levels: reliable process control, safety of people and environmental protection.

A corporate culture for sustainable excellence

SICK is backed by a holistic, homogeneous corporate culture. We are an independent company. And our sensor technology is open to all system environments. The power of innovation has made SICK one of the technology and market leaders – sensor technology that is successful in the long term.









8015547/2013-05-06 VISION | SICK A-5



"Sensor Intelligence." for all requirements

SICK is a renowned expert in many industries, and is entirely familiar with the critical challenges they face. While speed, accuracy and availability take center stage in all industries, technical implementations vary greatly. SICK puts its vast experience to use to provide with precisely the solution you need.

For applications worldwide

Hundreds of thousands of installations and applications go to prove that SICK knows the different industries and their processes inside out. This tradition of uncompromising expertise is ongoing: As we move into the future, we will continue to design, implement and optimize customized solutions in our application centers in Europe, Asia and North America. You can count on SICK as a reliable supplier and development partner.









A-6 VISION | SICK 8015547/2013-05-06

A

For your specific industry

With a track record of proven expertise in a great variety of industries, SICK has taken quality and productivity to new heights. The automotive, pharmaceutical, electronics and solar industries are just a few examples of sectors that benefit from our know-how. In addition to increasing speed and improving traceability in warehouses and distribution centers, SICK solutions provide accident protection for automated guided vehicles. SICK system solutions for analysis and flow measurement of gases and liquids enable environmental protection and sustainability in, for example, energy production, cement production or waste incineration plants.

For performance across the board

SICK provides the right technology to respond to the tasks involved in industrial automation: measuring, detecting, monitoring and controlling, protecting, networking and integrating, identifying, positioning. Our development and industry experts continually create groundbreaking innovations to solve these tasks.

www.sick.com/industries









8015547/2013-05-06 VISION | SICK A-7



For safety and productivity: SICK LifeTime Services

SICK LifeTime Services is a comprehensive set of high-quality services provided to support the entire life cycle of products and applications from plant walk-through all the way to upgrades. These services increase the safety of people, boost the productivity of machines and serve as the basis for our customers' sustainable business success.



The benefit of SICK services

Each of our products and solutions is accompanied by a comprehensive range of services tuned precisely to the requirements of the product or solution – along its entire life cycle. Backed by extensive industry expertise and more than 60 years

of experience, LifeTime Services stand for maximum availability and an exceptional service life of our products and solutions.



A-8 VISION | SICK 8015547/2013-05-06



Consulting & Design

- Plant walk-through
- · Risk assessment
- Safety concept
- · Feasibility studies
- Software and hardware design



Verification & Optimization

- Inspection
- Maintenance
- Barcode checks
- · Accident investigation
- Stoptime measurement
- · Machine safety inspection



Training & Education

- User training
- Seminars
- WebTraining



Product & System Support

- Commissioning
- Exchange units and repairs
- · Remote support
- Hotline



Upgrade & Retrofits

- Machine conversion
- · Sensor upgrades
- · Retrofitting of technology

www.sick.com/services









8015547/2013-05-06 VISION | SICK A-9



Versatile product range for industrial automation

From the simple acquisition task to the key sensor technology in a complex production process: With every product from its broad portfolio, SICK offers a sensor solution that best combines cost effectiveness and safety.

www.sick.com/products

Photoelectric sensors



- Miniature photoelectric sensors
- Small photoelectric sensors
- Compact photoelectric sensors
- · Fiber-optic sensors and fibers
- · Cylindrical photoelectric sensors
- MutliTask photoelectric sensors

Proximity sensors



- Inductive proximity sensors
- · Capacitive proximity sensors
- · Magnetic proximity sensors

Magnetic cylinder sensors



- Analog positioning sensors
- Sensors for T-slot cylinders
- · Sensors for C-slot cylinders
- Sensor adapters for other cylinder types

Identification solutions



- Bar code scanners
- Image-based code readers
- · Hand-held scanners
- RFID

A-10 VISION | SICK 8015547/2013-05-06

Detection and ranging solutions



· Laser measurement technology



System solutions





- Volume measurement systems
- · Code reading systems
- Dimension weighing scanning systems
- · Vision systems

Fluid sensors



- · Level sensors
- Pressure sensors
- · Flow sensors
- Temperature sensors

Registration sensors



- Contrast sensors
- · Color sensors
- Luminescence sensors
- · Fork sensors

- Array sensors
- · Register sensors
- Markless sensors

Distance sensors



- Short range distance sensors (displacement)
- Mid range distance sensors
- Long range distance sensors
- Linear measurement sensors
- · Ultrasonic sensors
- · Double sheet detector
- · Optical data transmission
- · Position finders

8015547/2013-05-06 VISION | SICK A-11



Automation light grids



- · Advanced automation light grids
- · Standard automation light grids
- · Smart light grids

Vision



- · Vision sensors
- · Smart cameras
- · High-end cameras

Opto-electronic protective devices



- · Safety laser scanners
- Safety camera systems
- · Safety light curtains
- Multiple light beam safety devices
- Single-beam photoelectric safety switches
- Mirror and device columns
- Upgrade kits

Safety switches



- Electro-mechanical safety switches
- Non-contact safety switches
- · Safety command devices

sens:Control - safe control solutions



- Safety relays
- Safety controllers
- · Network solutions

Motor feedback systems











- · Interfaces: incremental, HIPERFACE® and HIPERFACE
- Safety motor feedback systems
- · Rotary and linear motor feedback systems for asynchronous, synchronous motors and linear motors



Encoders



- Absolute encoders
- Incremental encoders
- · Linear encoders
- · Wire draw encoders

Analyzers and systems









- · Gas analyzers
- Dust measuring devices
- Analyzer systems
- · Liquid analyzers
- · Data acquisition systems
- Tunnel sensors

Gas flow measuring devices



- Gas flow meters
- Mass flow meters

• Volume flow measuring devices

Software



• Safexpert® safety software

VISION | SICK 8015547/2013-05-06 A-13

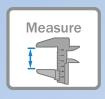
What is vision?

Vision technology gives machines the gift of sight. It replaces or complements manual inspection tasks using the latest camera technology.



Position

- Positioning is the ability to locate objects and their coordinates
- Guide robots and align parts



Measure

- Measurement is the ability to determine object dimensions
- Gauge length, width, height, area and volume



Inspect

- Inspection is the ability to verify product quality
- · Check presence and find defects



Read

- Reading is the ability to decode and read texts
- 1D code, stacked code, 2D code and OCV/OCR

SICK saves you money

Vision is used in a wide range of industries to:

- Automate production
- · Increase throughput
- Improve product quality
- Increase customer satisfaction









Vision sensors

- · Configurable for ease-of-use
- Stand-alone operation, no PC needed

Smart cameras

- · Programmable for flexibility
- Stand-alone operation, no PC needed

High-end cameras

- Data streamer for maximum performance
- External processing in PC


B-14 VISION | SICK 8015547/2013-05-06

What is a vision camera?


An industrial vision camera consists of a lens, an imager, a processing unit and a communication interface, all protected by a rugged housing. SICK offers different vision camera families, depending on the application needs and integration environment.











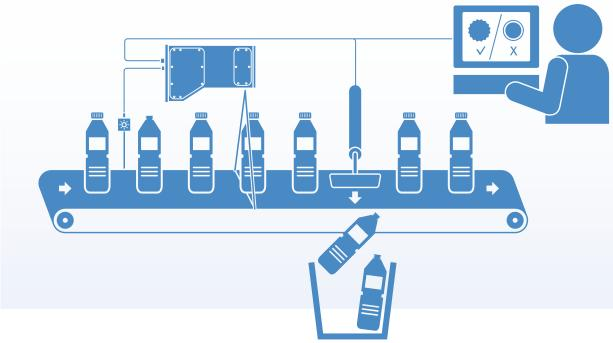
Box print is best seen in 2D

Some applications are best solved by 2D and some by 3D. 2D is recommended when the object has high contrast.

Box content is best seen in 3D

3D is suitable for analyzing features such as shape and height that have low contrast.

8015547/2013-05-06 VISION | SICK B-15



How does a vision system work?

A vision system operates in four-step cycles: image acquisition, analysis, reporting results and action. Depending on the application, the action can be object rejection, picking, process control or data logging for traceability.

A vision system often works together with other equipment, for example, a photoelectric sensor to trigger the camera, a network for reporting results and monitoring by an operator, and a device that removes the objects that have failed.



Focus and image exposure


To create a reliable solution, the image needs to be well focused and properly exposed. SICK vision cameras offer both automatic and manual adjustments to suit the application at hand.





Resolution

The image resolution is defined by the number of pixels. A low-resolution image allows faster analysis but does not show the fine details of a high-resolution image. Object resolution is the physical dimension of the object that corresponds to one pixel on the imager. For example, decoding a 2D code requires that each cell is seen by 2x2 pixels on the imager.

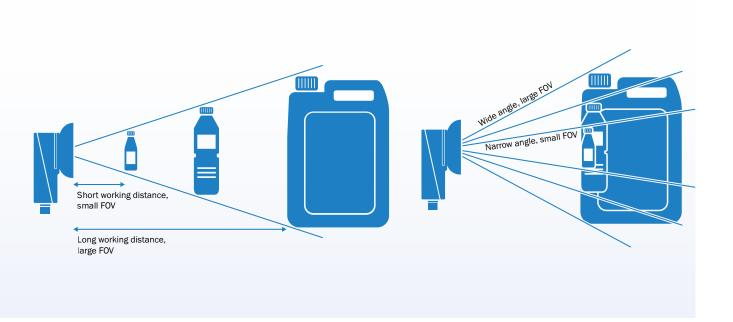






CN-0JU012-48661 04E-I2OR-A03 Made in China DP/N 0JU012

B-16 VISION | SICK 8015547/2013-05-06



Focal length, working distance and field of view (FOV)

The field of view is the whole scene that the camera sees. The working distance is the distance between the lens and the object.

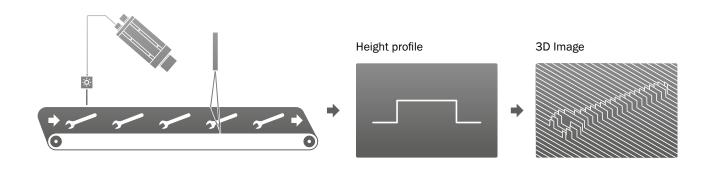
A short focal length provides a wide viewing angle and a large field of view. A long focal length allows the camera to see details from a longer distance. The focal length of the lens combined with the working distance determines the size of the field of view.

All cameras have a minimum working distance and depending on the camera type, they may also have a maximum working distance.

Laser triangulation - getting the third dimension

Laser triangulation is a fast scanning technology that gives accurate 3D data for reliable analysis of true shape aspects such as height, cross section area and volume.

This 3D imaging technology uses a laser line and a camera to create height profiles. A complete 3D image is acquired by collecting height profiles across the object while it moves.



8015547/2013-05-06 VISION | SICK B-17

Light the way to better performance

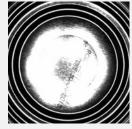
Proper illumination is important to the performance of the vision system.

Correct lighting emphasizes the features to analyze and ensures a uniform image quality over time.

Lighting can be either internal in the camera or external. SICK offers a range of accessories to suit individual application needs.



Some basic illumination principles assist in the selection of the right kind of lighting. For example, matte surfaces can be illuminated by direct light and shiny surfaces require diffuse, indirect light to avoid reflections.






Direct ring light

Diffuse dome light

Using different illumination methods on the same object can provide a wide variety of results, depending on which features need to be enhanced.







Darkfield illumination

It is possible to improve or suppress contrast between colored features and their background by using colored lighting and an optical filter on the lens.



Ambient light



Dome light without optical filter




Dome light with red filter

B-18 VISION | SICK 8015547/2013-05-06

B

Image pre-processing

After the best possible image has been captured, pre-processing can further improve the image by removing unwanted details and enhancing wanted characteristics. For example, image calibration removes perspective and a digital filter increases the dot or cell size of a DataMatrix code so that it becomes easy to read.









Calibrated image without perspective

Easy to read code with increased cell size

Analysis tools

The image content is analyzed by different tools to extract the wanted information. The main tool tasks are to position, inspect, measure and read.

Position



Object locator

• Find an object of known shape



Blob locator

- · Find objects of any shape
- · Count objects



Feature finders

- Find an edge
- Find a circle and measure its diameter

Examples

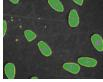




Reference object

Live image





Counting

Sorting





Find edge

Find circle

8015547/2013-05-06 VISION | SICK **B-19**

Inspect



Pixel counter

- · Check for presence of area-based features
- · Find defects



Edge pixel counter

- Check for presence of contour-based features
- · Find defects



Pattern

- Check for presence of a specific pattern on the object
- · Find defects
- Identify misalignment in position or orientation

Examples









Print present





Measure



Measure the distance between two features

- Edge to edge / circle
- · Circle to circle
- Edge to pattern / blob



Angle

- · Measure the angle between two edges
- Calculate the intersection between two edges





Edge to edge distance





Read



1D bar codes

- Interleaved 2 of 5, Codabar
- Code 32, Code 39, Code 93
- OPC/GTIN/EAN
- Code 128, EAN 128/GS1-128
- Pharmacode



2D stacked codes

- PDF417, PDF417 Truncated
- GS1 data bar



2D matrix codes

- Data Matrix ECC200, GS1 Data Matrix
- QR Model 1 and 2
- Maxicode



OCV/OCR

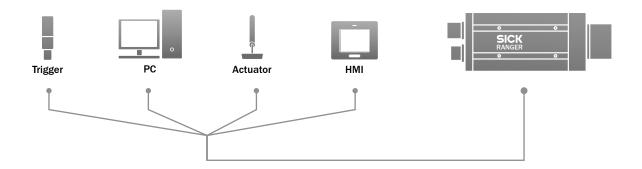
- · Checks for text correctness (OCV) or reads unkown text (OCR)
- Machine printed fonts: OCR-A, OCR-B, Sans, Arial, Dot5, etc.











Connectivity

Connectivity enables the camera to send the results of the analysis to a reject nozzle or a PLC. SICK offers a wide variety of standardized connectivity options, both for communicating directly with a network or via a connection module.



HMI

A HMI (Human Machine Interface) is used to monitor results and control the basic settings of the vision system. For example, a touch panel with software built with .Net or a web API.



Digital I/O

Digital inputs and outputs are the simplest and fastest communication channel, for example, for synchronization signals and pass / fail results.



Ethernet

Ethernet is a standard connectivity channel that provides TCP/IP, FTP transfer, fieldbuses (EtherNet/IP, PROFINET, EtherCAT) and OPC options.



PLC function blocks

A function block is a small piece of software that translates the result from the vision system to a format that is understandable to a PLC.



Serial

Serial communication is a standard communication interface, for example RS-232, RS-422 and RS-485. RS-485 is the basic communication for PROFIBUS fieldbus communication.



IDpro signifies interchangeable identification technologies based on

- Identical connectivity
- Identical user interface
- Identical accessories concept

www.sick-IDpro.com

www.sick.com/industrial-communication

8015547/2013-05-06 VISION | SICK B-21



Typical applications

This chapter describes typical applications for SICK vision solutions. The detailed descriptions of applications, tasks, implementation and benefits also contain further recommendations on products you can use for your application.

Descriptions in the catalog are categorized by industry sector as follows:

- Automotive
- Beverage
- · Electronics and solar
- Food
- · Pharma and cosmetics
- Traffic

C-22 VISION | SICK 8015547/2013-05-06



Electronics and solar

Beverage

Typical applications

Inspection Positioning	
Solar wafer alignment and damage detection	. C-30
Inspection	
Inspection of press-fit assembled circuit boards	. C-31

Reading

Identification of Data Matrix codes on circuit boards . . C-26

	_	_
⊢∩	n	п

F000
Inspection Measuring Positioning Bun inspection and robot picking
Inspection Color and 3D quality inspection of food
Pharma and cosmetics
Reading Reading of Data Matrix codes on folded boxes for pharmaceutical preparations
Traffic
Inspection Measuring 3D vision for cost-efficient maintenance of rail networks

8015547/2013-05-06 VISION | SICK C-23

Recommended products for selected applications

	Inspector	LECTOR®62x	IVC-2D	IVC-3D	Ranger	Ruler
Automotive						
Inspection Positioning Inline quality control during automotive final assembly	•		•			
Inspection Measuring Positioning Checking brake pads using 3D vision				•	•	•
Reading Identification of Data Matrix codes on circuit boards		•	•			
Reading Identification of dot peened Data Matrix codes on engine blocks		•	٠			
Beverages						
Inspection Measuring Positioning Lid integrity inspection				•		
Electronics and solar						
Reading Identification of Data Matrix codes on circuit boards		•	•			
Inspection Positioning Solar wafer alignment and damage detection	•					
Inspection Inspection of press-fit assembled circuit boards					•	
Food						
Inspection Measuring Positioning Bun inspection and robot picking	•			•	•	•
Inspection Color and 3D quality inspection of food					•	
Pharma and cosmetics						
Reading Reading of Data Matrix codes on folded boxes for pharmaceutical preparations		•	•			
Traffic						
Inspection Measuring 3D vision for cost-efficient maintenance of rail networks						•
From page	E-46	E-52	F-98	F-100	G-114	G-118

The following pages include selected applications that can be solved using SICK vision solutions, but is not meant to be a complete list. You will find more applications online \rightarrow www.mysick.com/applications

C-24 VISION | SICK 8015547/2013-05-06

C

Inline quality control during automotive final assembly



Short description

In the final assembly line of an automotive plant, smart cameras and vision sen-

sors from SICK are successfully used to ensure quality and production control.

Task

There are a variety of inspection tasks during final assembly in the automotive industry, such as checking the presence of the gravel shield on the lower shock absorber, inspecting the headlamp leveling system, and detecting contours on

wheel mounts and checking that they have been assigned to the correct construction order. In addition, the cameras are also used to monitor the presence and position of various small components for rear axle assembly.

Implementation

The Inspector vision sensor family makes it easy for production engineers to configure the camera to "locate and inspect" selected features of each part. Step one is to locate the object independent of rotation and scale. Step two is

to apply inspection tools to areas where the object needs to be inspected. The programmable IVC-2D smart camera is the perfect choice for more complex inspection tasks.

Customer benefits

- Improved product quality as a result of the excellent inspection capabilities of the Inspector
- Inspector is easy to set up for different applications thanks to the locate and inspect concept
- The powerful and easy-to-use measurement tools of the Inspector offer a reliable way to ensure high-quality verification
- The flexibility of the IVC-2D ensures that the most demanding application can be solved





Applications Fine

- For up-to-date application solutions, visit SICK's web site
 - → www.mysick.com/applications
- The "Applications Finder" will lead you to further solutions that use SICK products

Other applications

- Checking the installation of the instrument panel
- Release agent application monitoring before processing in curing presses
- Reliable differentiation of windscreen types
- Welding cap inspection at spot welding robot during the process

Recommended products

8015547/2013-05-06 VISION | SICK C-25

Applications Finder

- For up-to-date application solutions, visit SICK's web site
 - → www.mysick.com/applications
- The "Applications Finder" will lead you to further solutions that use SICK products

Other applications

- 2D code identification for gas engines for airbags and front seat joints
- Identification of light systems using 2D codes
- Identification of mixed batteries on a conveyor belt
- Reliable component identification for pipes with direct marking

Identification of Data Matrix codes on circuit boards



Short description

Reading Data Matrix codes on circuit boards using the LECTOR®62x image-

based code reader.

Task

Printed circuit board manufacturers need to identify their products for traceability and quality control. Small Data Matrix codes with a resolution down to 0.1 mm are used to fulfill this need. These codes are often not larger than 2 to 4 mm and are directly laser marked or printed

on a label. The size of the boards and therefore the position of the codes vary. The codes must be identified on the fly while the PCBs are moving at speeds of 0.3 m/s. Image-based code readers must reliably detect these codes.

Implementation

This task can be solved using the LECTOR®62x image-based code reader, which offers the highest read rates, even on small and low-contrast codes. By pressing the function button, the automatic setup adjusts the image settings and focus to achieve the highest read rate performance. The integrated red and blue LED illumination makes the

product suitable for all kinds of PCBs, including ceramic and aluminum boards. The codes can be positioned anywhere on the board as long as they pass through the readers field of view. In instances when inspection or positioning is needed in addition to code reading, the programmable IVC-2D smart camera, can be used.

Customer benefits

- Automatic setup reduces commissioning and training costs
- The swivel connector and sliding nuts allow mounting in tight spaces
- The large choice of interfaces simplifies integration

Recommended products

LECTOR®62x E-52

C-26 VISION | SICK 8015547/2013-05-06

Identification of dot peened Data Matrix codes on engine blocks



Short description

Identification of parts in automotive production with dot peened code.

Task

During final assembly in a car factory, engine blocks are transported on conveyors to different car bodies and suspensions. To ensure that the right engine arrives at the right body shell and the related sus-

pension, a permanent dot peened code is marked on the side of the engine block. This code must be reliably identified.

Implementation

The LECTOR®62x image-based code reader reliably solves this application. It can read dot peened codes, even on curved objects and objects in motion. Even codes with some missing dots or

covered by an oil film can be identified. If the application requires inspections, the programmable IVC-2D smart camera is the preferable choice.

Customer benefits

- Intelligent decoding algorithms provide reliable reading performance for improved read rates and throughput
- The large choice of integrated interfaces such as EtherNet/IP, PROFINET, etc., simplify integration in automotive applications



Applications Finder

- For up-to-date application solutions, visit SICK's web site
 - → www.mysick.com/applications
- The "Applications Finder" will lead you to further solutions that use SICK products

Other applications

- 2D code identification for gas engines for airbags and front seat joints
- Identification of 2D codes on camshafts
- Identification of data matrix paper labels on car bodies
- Identification of light systems using 2D codes
- Identification of mixed batteries on a conveyor belt
- Identification of tires before storage

Recommended products

LECTOR®62x E-52
IVC-2D F-98

8015547/2013-05-06 VISION | SICK C-27









- For up-to-date application solutions, visit SICK's web site
 - → www.mysick.com/applications
- The "Applications Finder" will lead you to further solutions that use SICK products

Other applications

- 3D glue inspection during the process
- Optimizing processes in power unit assembly and minimizing setup times
- Precise inline quality control during final assembly
- Flexible plastic parts inspection for automotive suppliers
- Checking printed circuit boards using a 3D smart camera

Checking brake pads using 3D vision



Short description

If brake pads delivered to a supplier or end customer are faulty, the consequences for the brake pad manufacturer can be serious. It is therefore very important to perform reliable quality control. With the IVC-3D smart camera, it is possible to check each brake pad in-line.

Task

Three characteristics in particular must be inspected: Firstly that the surface is smooth, secondly that the height of the dowel pins are correct and thirdly that the metal springs are level.

The true 3D shape of all three must be checked simultaneously to verify quality.

Implementation

This application is solved using the IVC-3D smart camera. It has the flexibility and performance for high-speed industrial 3D inspection. It is configured in a graphical programming environment that uses tools to inspect surface smoothness, height of pins and the angle at

which the springs are set up. After setup, the device operates in stand-alone or as part of the production network. No PC is needed. The result of the inspection can be sent directly to a PLC or a handling device and can be monitored over Ethernet.

Customer benefits

- In-line inspection lets only high quality brake pad pass on to delivery
- Reliable solution using true shape, contrast-independent 3D images
- Easy integration with self-contained, factory-calibrated smart camera
- Simple interfacing with PLCs and robots using Ethernet (EtherNet/IP, OPC, TCP/IP), digital I/O or RS-485

Recommended products

C-28 VISION | SICK 8015547/2013-05-06

Lid integrity inspection



Short description

Containers with liquids must be leakproof. Leakage cannot only cause production problems, but also product contamination. With the IVC-3D smart camera it is possible to check each lid in-line.

Task

The task is to automatically verify the lid integrity for each container and to reject

any faulty products.

Implementation

The containers pass the IVC-3D smart camera on a conveyor belt on their way to the packaging line. The 3D shape is captured at high speed. In each 3D image, the lid height and tilt are measured to verify correct sealing. The 3D measurements can often be made relative to the container; this gives an accurate result even if the container tilts or varies

in position on the conveyor. The IVC-3D offers a reliable solution when containers are placed inside a box and 2D/backlight solutions won't work. Containers with faulty lids are rejected, and the measured values are communicated to the control system for analysis and statistics.

Customer benefits

- High quality products as only correctly sealed bottles are delivered
- Leak-proof inspection reduces production downtime and ensures product is not contaminated
- Reliable 3D solution that adjusts to variations in the container position and tilt in a way that is not possible with 2D solutions
- Easy integration with self-contained, factory-calibrated smart camera
- Simple interfacing with control systems using Ethernet (EtherNet/IP, OPC, TCP/IP), digital I/O or RS-485







Applications



- For up-to-date application solutions, visit SICK's web site
 - → www.mysick.com/applications
- The "Applications Finder" will lead you to further solutions that use SICK products

Other applications

- 3D quality check for lids and caps during liquid packaging
- Inspection of bottles using the 2D smart camera

Recommended products

IVC-3DF-100






Applications Finder

- For up-to-date application solutions, visit SICK's web site
 - → www.mysick.com/applications
- The "Applications Finder" will lead you to further solutions that use SICK products

Other applications

- Fiducial alignment in electronics and solar industry
- Positioning and inspection of solar cells on a conveyor
- Solar wafer alignment and damage detection

Solar wafer alignment and damage detection



Short description

When manufacturing solar cells, the material is moved throughout the factory using robots and conveyers. Due to the high degree of automated handling and the fragility of the wafers, it is important

to identify the position of the wafers and detect any damaged materials. The Inspector is the ideal solution for both these tasks.

Task

Damaged wafers must be detected to avoid waste and consequential damages to additional material. To allow automated handling of the wafers such as robot picking, the wafer's position also has to be accurately determined. In both cases, a vision-based solution that can report damages and position data in a format that can be adapted to various control systems is preferred.

Implementation

The Inspector is a powerful yet easy to use vision sensor that doesn't require any programming to set up. The Inspector contains image processing tools for solar wafers and for calibrated positioning of objects in metric units. A very

flexible connectivity concept ensures that data can be reported to a wide range of control systems. All this ensures a quick and easy installation.

Customer benefits


- Easy-to-use vision solution that solves both detailed inspection and precise positioning applications
- Calibration feature and powerful vision tools provide high-performance inspections to help reduce waste
- Flexible Ethernet and fieldbus interfaces optimize connectivity

Recommended products

C-30 VISION | SICK 8015547/2013-05-06

C

Inspection of press-fit assembled circuit boards



Short description

Inspection of press-fit assembly using 3D vision for non-contact quality control and

waste reduction.

Task

The press-fit assembly is a solder-free method to mount through-hole components like connectors onto Printed Circuit Boards (PCB). The press-fit method has numerous advantages and is commonly used in telecommunication gear and power electronics. However, there are some challenges with this method:

before the press fit, the component and PCB are loosely pre-assembled, making them prone to errors. After the press fit, the contact between the PCB and the pin is sufficient and reliable only if the designated part of the pin is in contact with the plated through hole.

Implementation

A 3D vision system that uses the Ranger camera is mounted on the press machine to inspect the circuit board and component pins before and after pressing. Before pressing, the Ranger system ensures that the components are properly placed. As a result, the risk

of destroying the board in the press is eliminated. After pressing, the Ranger system measures the height of each pin to make sure all pins were inserted to the designated depth. This verifies that a sufficient mechanical and electrical contact was created.

Customer benefits

- Reduction of waste since the risk of destroying the product is reduced
- Improved quality post-press inspection ensures a high-quality mount
- Time saving non-contact solution does not require precise mechanical adjustments
- Scaleable solution the system can be scaled in performance and cost by a wide range of Ranger models



Applications Finder

- For up-to-date application solutions, visit SICK's web site
 - → www.mysick.com/applications
- The "Applications Finder" will lead you to further solutions that use SICK products

Other applications

- 3D inspection of components (co-planarity inspection) with the Ranger camera system
- 3D inspection of electronic components in the semiconductor backend
- 3D inspection of solder paste with the Ranger camera system
- Pick and place machine component inspection

Recommended products

Ranger G-114

8015547/2013-05-06 VISION | SICK C-31

AUDIN - 8, avenue de la malle - 51370 Saint Brice Courcelles - Tel : 03.26.04.20.21 - Fax : 03.26.04.28.20 - Web : http://www.audin.fr - Email : info@audin.fr









- For up-to-date application solutions, visit SICK's web site
 - → www.mysick.com/applications
- The "Applications Finder" will lead you to further solutions that use SICK products

Other applications

- Box content (assorted crackers) completeness inspection
- Cookie shape verification and quality control
- Optimizing slicing with the 3D smart camera
- Quality control of hamburgers
- 3D quality check for lids and caps during liquid packaging
- Color and 3D quality inspection of food

Recommended products

IVC-3DF-100
Ranger
Ruler
Inspector F-46

Bun inspection and robot picking



Short description

Quality inspection and automatic robot picking from conveyor belts in the pack-

aging line.

Task

In automated packaging lines it is necessary to know the exact position of each bun on the conveyor belt on the X, Y and Z axes. Some brands have very high-quality demands and require that the shape of the bun and the amount of sesame seeds on the top be inspected.

Implementation

As the hamburger buns pass by on the conveyor belt, the IVC-3D smart camera measures the bun quality at high speed. The 3D measurement obtains the height, volume and shape of each bun. Additionally, the number of sesame seeds on each bun is counted. When the buns are scanned and inspected, a robot picks up all good buns and puts them into boxes. Buns that fail the inspection

fall into a rejection basket. In instances when the object height is constant and the inspection features can be viewed in 2D grayscale, the IVC-2D smart camera or the Inspector vision sensor can be used. In addition, the Ranger camera is the high-end alternative for complete flexibility and highest performance in 3D and color.

Customer benefits

- 3D technology is contrast independent and makes it possible to pick objects of same color as the belt
- Objects of different height can be picked very accurately thanks to 3D information
- Improved productivity as a result of excellent communication between the EtherCAT version of the Inspector and high-speed picking robots
- 3D and color inspection with Ranger makes complete inspection possible including degree of doneness



Short description

Sorting and quality inspection of baked goods using color and 3D vision for

improved product quality.

Task

To ensure the quality of baked goods, such as bread and biscuits, and to make the correct sorting decision, several properties need to be measured, including product shape, thickness, the amount and color of the topping, the quality of imprinted patterns, detection of foreign parts, as well as the overall degree of doneness. In order to consider all such

properties, the inspection system needs the ability to measure both 3D and color properties at a high speed and resolution. In order to equip existing production lines with such an inspection system, the solution also needs to allow for retrofitting, which often implies restrictions on size.

Implementation

The ColorRanger E 3D camera provides simultaneous 3D and color images at high speed. The camera offers a high degree of flexibility, which enables adjustment of speed, resolution, and field-of-view to adapt the system to fit a

specific production line. With the use of two external light sources, a white light for color and a laser for 3D measurements, one single camera provides both types of image data, which enables concise systems and retrofitting.

Customer benefits

- 3D and color measurements for reliable grading decisions
- All measurements in one camera reduce system size and cost and enable easier retrofitting
- Allows adaptation of speed and resolution to fit needs of a specific production line



Applications Finde

- For up-to-date application solutions, visit SICK's web site
 - → www.mysick.com/applications
- The "Applications Finder" will lead you to further solutions that use SICK products

Other applications

- Classification of 70,000 oysters per hour with SICK vision technology
- Bun inspection and robot picking

Recommended products

ColorRanger E G-114

8015547/2013-05-06 VISION | SICK C-33




Applications Finder

- For up-to-date application solutions, visit SICK's web site
 - → www.mysick.com/applications
- The "Applications Finder" will lead you to further solutions that use SICK products

Other applications

- Matching product with packaging, label or leaflet by reading linear or 2D codes
- Reading and verifying the 2D Data Matrix serialization code. Track & Trace.
- Reading of 2D codes on tubes

Reading of Data Matrix codes on folded boxes for pharmaceutical preparations



Short description

Pharmaceutical preparations must be traceable, clearly identifiable and al-

locatable, in spite of significantly varying quality of the codes.

Task

Data Matrix codes printed on the boxes using inkjet printers contain important information such as serial number, product number, production codes, packaging and expiration date. These codes must be evaluated quickly and reliably. As the inkjet printer prints the Data Matrix code

while the object is moving, the quality of the codes varies significantly. When the preparation and therefore the folding box are changed, the scanner must be adjusted to suit the new reading situation quickly and with little effort.

Implementation

The LECTOR®62x image-based code reader reliably reads up to 30 codes per second even when the code is distorted or destroyed. To simply setup the code reader, the code is located via aiming the taught laser using the auto setup

function.

For applications where label position, label type or box integrity also have to be inspected, the programmable IVC-2D smart camera is an alternative choice.

Customer benefits

- Intuitive setup with function buttons, auto setup, aiming laser, focus adjustment and green feedback LED reduce training and installation time and costs
- Intelligent decoding algorithms provide reliable reading performance for improved read rates and throughput

Recommended products

LECTOR®62xE-52

IVC-2DF-98

C-34 VISION | SICK 8015547/2013-05-06

3D vision for cost-efficient maintenance of rail networks





High-speed inspection of railway systems using 3D vision.

Task

Providers of rail-based networks, such as railways and metros, need to perform regular maintenance checks to ensure operational safety and capacity. The work includes inspection of rails, ties, and the clearance distance around the track. It is essential that inspections are performed at high speeds to allow regu-

lar railway traffic to run at full operational speed. Several different measurements need to be considered, including rail distance, angles, and relative height position; abrasion and corrosion of rails; condition of ties and fixating spikes; and the ballast volume between ties.

Implementation

The Ranger and Ruler provide accurate and reliable 3D measurements of rails, ties, ballast, and tracks at high speed and resolution. To measure all aspects of the tracks, several cameras aimed at different points of interest are needed. System integrators can either use the rugged and factory-calibrated Ruler with

built-in laser for 3D data in millimeters, or make more concise and flexible solutions using the Ranger camera with external high-power lasers. The 3D data from the cameras is sent to a hosting PC where it is analyzed by the integrator's software for defects and railway properties

Customer benefits

- High-speed measurements ensure minimal interference during normal traffic operations
- Accurate 3D measurement detects small defects and deviations, improving safety
- Reliable cameras that withstand harsh environments







- For up-to-date application solutions, visit SICK's web site
 - → www.mysick.com/applications
- The "Applications Finder" will lead you to further solutions that use SICK products


C

 Recommended products

 Ranger
 G-114

 Ruler
 G-118

8015547/2013-05-06 VISION | SICK C-35





SICK as a vision system provider

SICK supplies customers worldwide with intelligent vision products. SICK also offers excellent vision systems, built and designed based on many years of experience in factory and logistics automation.

The vision systems incorporate leading edge technology to provide application solutions that give customers unique benefits, such as increased throughput, quality and production yield as well as reduced downtime and costs.

SICK's local engineers, who have extensive vision knowledge, will ensure a timely and smooth commissioning of the vision system you ordered from SICK.

Our strengths are your benefits

- Individual system design, project planning and implementation
- Composed of high-performance components
- On-site supervision by our worldwide Service & Support network
- Recommended by well-known and respected companies from around the world

D-36 VISION | SICK 8015547/2013-05-06

Vision systems

SICK provides solutions for applications, e.g., in the automotive and courier, express, postal and cargo (CEP) industries.







PLR Part localization for de-racking

The PLR vision system is the cost-effective and easy-to-use solution for robot guidance in stamped sheet metal part handling, especially for parts stored in racks.



For more information: www.mysick.com/en/PLR

PLB Part localization in bins

The PLB vision system is designed for precise localization of randomly oriented parts in bins and boxes. PLB reduces your cycle times and increases production.



For more information: www.mysick.com/en/PLB

ICR890 High-end parcel scanning system

The ICR890 is an efficient camera system for all kinds of parcel sorting applications. It provides the highest 1D/2D reading rates and superior image quality for OCR and video coding solutions.



For more information: www.mysick.com/en/ICR890





The powerful simplicity of vision

SICK offers a powerful vision sensor portfolio designed to manage challenges in all industries where a standard sensor would not work. These vision sensors provide a full toolset for positioning, inspection, measurement and reading, depending on the variant. A flexible optical design fulfills the needs of almost all applications. Simplicity is ensured by automatic setup, intelligent algorithms and a common, intuitive user interface.

Your benefits

- The powerful vision sensors from SICK make your production line more efficient
- The flexible optical design and full toolset enables users to meet several application requirement with just one device
- The reliability of the vision sensors and the variety of operation and maintenance features ensure an optimum solution to keep your lines up and running
- All SICK vision sensors have a rugged industry-proven design, perfectly suitable for an industrial production environment
- The simplicity of design decreases installation and configuration time and reduces costs

E-38 VISION | SICK 8015547/2013-05-06



Vision sensors

	General information
	Inspector
	LECTOR®62x
	LECTOR®65x
€	CVS2
0	Accessories

General information Vision sensors



The right sensor for every task

SICK vision sensors provide a full toolset for positioning, inspecting, measuring and reading tasks.





E-40 VISION | SICK 8015547/2013-05-06

Inspector

The intelligent vision solution in an easy-to-use sensor package



Integrated quality control in packaging machines



Guidance for positioning stacker cranes



Edge damage detection in electronics



Part inspection and dimensioning in automotive assembly



LECTOR®62x

Clever. Simple. Industrial.






Reading and verifying Data Matrix serialization codes on pharmaceutical packages



Code reading on high-speed printer and sorter machines



Identification of engine blocks for individual production control and traceability



Quality assurance of freshly applied direct marked codes on PCBs

E-42 VISION | SICK 8015547/2013-05-06




LECTOR®65x

Nonstop code reading flexibility



LECTOR®652 identifying parcels on a conveyor



LECTOR®652 reading codes on tires



LECTOR®654 in a hand presentation application

Product family overview





An intelligent vision solution in an easy-to-use sensor package



LECTOR®62x

Clever. Simple. Industrial.

10	rhn	ıcal	data	over	VIEW

Task	Inspection, positioning, measuring	Reading	
Sensor	CMOS matrix sensor, gray scale values	CMOS matrix sensor, gray scale values	
Sensor resolution	640 px x 480 px	752 px x 480 px (WVGA)	
Light source	White Infrared UV	Red Red, blue Infrared Blue	
Focus	Manually adjustable focus	Adjustable focus Auto focus (during teach-in)	
Lens	Exchangeable (M12-mount)	Integrated	
Operator interfaces	Inspector Viewer, web server	Web server	
Control elements	-	2 buttons (choose and start/stop functions)	
Serial (RS-232, RS-422)	-	✓	
USB	-	✓ , USB 2.0	
Ethernet	✓ , 100 MBit/s TCP/IP, FTP, EtherNet/IP, EtherCAT	 - / ✓ , 10/100 MBit/s TCP/IP, FTP (image transmission), EtherNet/IP, EtherCAT (optional via external connection module CDF600-2), PROFINET 	
CAN bus	-	CANopen, CSN (SICK CAN Sensor Network)	
PROFIBUS DP	-	✓ , optional via external connection module (CDF600-2)	
Dimensions	100 mm x 53 mm x 38 mm	71 mm x 43 mm x 35.6 mm	
a glance			

At a glance

Detailed information









- High-speed positioning, inspection and measurement
- Powerful "object locator" tool, independent of position, rotation and scale
- Unique, interchangeable housing design supporting dome and various optical accessories
- Simple step-by-step configuration in PC including emulator
- Easy-to-use operator interfaces
- Flexible machine and HMI design interfaces
 → E-46

- Decoding of most popular code types: 1D, 2D, direct part marking
- Easy integration with industrial networks: serial, USB, several fieldbus technologies
- Auto setup with function buttons, aiming laser, focus adjustment and green feedback LED – for quick setup without PC
- · Compact design and industrial housing
- Analysis tools include live image capturing, code verification and read rate view

→ E-52

E-44 VISION | SICK 8015547/2013-05-06



LECTOR®65x

Nonstop code reading flexibility



:VS2

Detect, distinguish and sorting colors

Reading	Inspection
CMOS matrix sensor, gray scale values	CMOS matrix sensor, color values
2,048 px x 1,088 px	208 px x 236 px x 3 px (RGB)
2,048 px x 2,048 px	
White	White
Manually adjustable focus (C-mount) Dynamic focus control	Fixed focus
Exchangeable (C-mount), to be ordered separately as accessory / integrated	Integrated
Web server	External display or integrated display
2 buttons (choose and start/stop functions)	5 buttons (setup)
✓	✓ , RS-232 only
✓ , USB 2.0	-
✓, 10/100/1,000 MBit/s TCP/IP, FTP (image transmission), EtherNet/IP, PROFINET (optional via external connection module CDF600-2)	-
CSN (SICK CAN Sensor Network)	-
✓ , optional via external connection module (CDF600-2)	-
142 mm x 89 mm x 46 m 142 mm x 89 mm x 106 m	95 mm x 42 mm x 34 mm



- 2/4 megapixel resolution; high frame repetition rate of 40 Hz
- Dynamic focus adjustment from object to object
- Integrated high-power LED illumination
- Function button, aiming laser, optical and acoustic feedback signal
- Intelligent, rapid decoding algorithms
- MicroSD memory card for storing images and back-up copies of parameters



- Color inspection and sorting on large fields of view
- Inspecting one color, minimum and maximum fill
- 2-color matching
- Sorting up to 15 colors
- Reference capacity of 15 color configurations
- · Parameter up- and download to PC
- Compact IP-67 rated housing with integrated display for configuration and monitoring
- Different variants for different fields of view and working distances

→E-64 →E-70

An intelligent vision solution in an easy-to-use sensor package











The Inspector is an intelligent vision solution in an easy-to-use sensor package. No matter if the task is to verify completeness and quality, find a part's position or measure its dimensions, the Inspector is up to the challenge. The sensors' rugged design and IP 67 metal housing makes them ideal for tough environments and intelligent processing technology makes the Inspector perfect for high-speed applications. The flexible

housing is designed to easily optimize the optical needs of your application. This ensures excellent inspection even with tough targets, such as highly reflective metal parts and multicolored labels. The Inspector family provides broad support for control, monitoring and data collection through a variety of interfaces. This vision sensor provides everything to meet your integration needs and facilitate daily work.


At a glance

- High-speed positioning, inspection and measurement
- Powerful "object locator" tool, independent of position, rotation and scale
- Unique, interchangeable housing design supporting dome and various optical accessories
- Simple step-by-step configuration in PC including emulator
- Easy-to-use operator interfaces
- Flexible machine and HMI design interfaces

Your benefits

- The multi-functional vision toolbox offers smart camera-level performance but with sensor ease-of-use
- Unique, interchangeable housing design provides the easiest way to improve image quality
- The simple configuration in SOPAS, including emulator for offline configuration and testing, will reduce downtimes in production to a minimum
- The easy-to-use operator interfaces are optimized to make it easier for the operator to oversee daily work more efficiently
- Ethernet communication and web API gives excellent connectivity and freedom to customize user's HMI





→ www.mysick.com/en/Inspector

For more information, just enter the link or scan the QR code and get direct access to technical data, CAD design models, operating instructions, software, application examples and much more



E-46 VISION | SICK

Detailed technical data

Features

	Inspector I-series	Inspector PI-series	Inspector PIM-series	
Task	Inspection	Inspection, positioning	Inspection, positioning, measuring	
Technology	2D, snapshot, image analysis			
Toolset	Object locator, Contour, Pixel count, Edge pixel count, Pattern	Object locator, Pixel count, Edge pixel count, Pattern, Blob locator, Polygon	Object locator, Pixel count, Edge pixel count, Pattern, Blob locator, Polygon, Edge, Circle, Distance, Angle	
Sensor	CMOS matrix sensor, gray scale	e values		
Focus	Manually adjustable focus			
Calibration	-	Perspective and lens distortion	correction, mm results	
Working distance	≥ 50 mm			
Working distance internal illumination (min max.)	50 mm 200 mm			
Field of view internal illumination	22 mm x 15 mm 79 mm x 58 mm			
LED class				
White	Risk group 1 (low risk, IEC6247	71:2006)		
Infrared	Risk group 0 (exempt risk, IEC6	2471 : 2006)		
UV	-		Risk group 1 (low risk, IEC62471 : 2006)	
Spectral range				
White	Approx. 400 nm 750 nm			
Infrared	Approx. 370 nm 900 nm			
UV	-		Approx. 400 nm 750 nm	
Offline support	Emulator			

Performance

	Inspector I-series	Inspector PI-series	Inspector PIM-series
Maximum performance	250 frames/s	200 frames/s	
Typical performance	40 frames/s		
Number of inspections	32		64
Reference images	32 objects		

Interfaces

	Inspector I-series	Inspector PI-series	Inspector PIM-series
Operator interfaces	Inspector Viewer	Inspector Viewer, web server	Web server
Configuration software	SOPAS		
Data store and retrieve	30 images device log, record in	nages on PC, store images to FTF	
Communication interface	100 MBit/s Ethernet		
Ethernet communication	EtherNet/IP	EtherNet/IP, TCP/IP, Web API, EtherCAT, dual port, DC, EoE, FoE, CoE, Web API (depending on type)	EtherNet/IP, TCP/IP, Web API
Digital inputs	4 inputs (24 V)		
Configurable inputs	External trigger, encoder input,	external teach, reference object	selection
Digital outputs	3 outputs, 24 V (B-type)		
Configurable outputs	Output by logical expressions, store images to FTP overflow		
Output current	≤ 100 mA		

	Inspector I-series	Inspector PI-series	Inspector PIM-series
Default outputs	No object detected, all pass, an	y fail	
Maximum encoder frequency	40 kHz		
Control of external illumination	5 V TTL		
I/O Box extension	5 x inputs for object selection, 1	L6 outputs	

Mechanics/electronics

	Inspector I-series	Inspector PI-series	Inspector PIM-series
Connectors	M12, 12-pin male, M12, 4-pin	female	
Supply voltage	24 V DC, ± 20 %		
Ripple	< 5 V _{pp}		
Current consumption	< 450 mA, without output load		
Enclosure rating	IP 67		
Housing material	Aluminum		
Window material			
White	PMMA		
Infrared	PMMA		
UV	-		Glass
Weight	350 g	350 g / 445 g (depending on type)	350 g
Dimensions (L x W x H)	100 mm x 53 mm x 38 mm		
Lens	Exchangeable (M12-mount)		

Ambient data

Shock load	EN 60068-2-27
Vibration load	IEC 60068-2-6
Ambient operating temperature	0 °C +45 °C ¹)
Ambient storage temperature	-20 °C +70 °C ¹)

 $^{^{\}mbox{\tiny 1)}}$ Rel. humidity: 35 % ... 85 % , 95 % at operation.

Ordering information

• **Resolution**: 640 px x 480 px

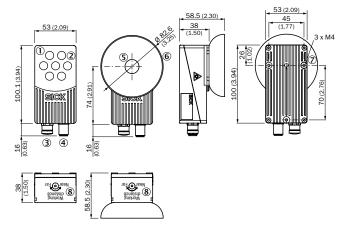
Sub product family	Light source	Product name	Model name	Part no.
Inspector I-series	White	Inspector I40	VSPI-4F2111	1047913
inspector i-series	Infrared	Inspector I40-IR	VSPI-4F2411	1054705
	White	Inspector PI50	VSPP-5F2113	1056082
Inspector PI-series	Infrared	Inspector PI50-IR	VSPP-5F2413	1057303
	White	Inspector PI50 EtherCAT	VSPP-5F2134	1056394
	White	Inspector PIM60	VSPM-6F2113	1062407
Inspector PIM-series	UV	Inspector PIM60-LUT	VSPM-6F2313	1062409
	Infrared	Inspector PIM60-IR	VSPM-6F2413	1062408

E-48 VISION | SICK 8015547/2013-05-06

Dimensional drawing

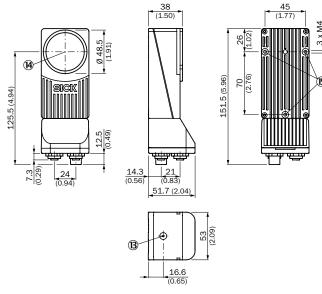
dimensions in mm (inch)

Standard



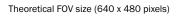
- ① Front screen; standard, flex
- ② Ring light
- 3 Ethernet connection M12, 4-pin, female
- 4 Power connection M12, 12-pin, male
- ⑤ Front screen; dome
- 6 Dome light
- 7 Mounting hole M4
- 8 Focus adjustment

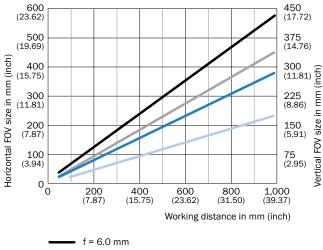
EtherCAT



- ® Focus adjustment
- 14 Front screen
- **(b)** Mounting hole M4

Field of view





f = 6.0 mm
f = 8.0 mm
f = 10.0 mm
f = 16.0 mm

Ε

Recommended accessories

Lens and accessories

	Description	Model name	Part no.	Inspector white Inspector infrared Inspector UV
	Replaces the front window and creates even and homogeneous illumination. For shiny surfaces. Includes adapter ring and O-ring.	Inspector Flex Dome	2050678	• • -
6	Interchangeable lens, focal length 6 mm, including distance ring	OBJ-B06025BA	2049668	• • •
	Interchangeable lens, focal length 16 mm, including distance ring	OBJ-B16018BA	2049418	• • •

Modules

Connection modules

Description	Part no.	Inspector white	Inspectorinfrared	Inspector UV
I/O box extension with 2 ethernet ports enabling switch functionality, number of logical input = 4, output = 8 $^{1)}$	6037654	•	•	•

 $^{^{\}mbox{\tiny 1)}}$ Not supported by EtherCAT variant.

Mounting brackets/plates

Mounting brackets

Description	Part no.	Inspectorwhite	Inspectorinfrared	Inspector UV
Mounting bracket Inspector, angled	2045167	•	•	-

E

E-50 VISION | SICK 8015547/2013-05-06

Optical filters

Description	Part no.	Inspectorwhite	Inspectorinfrared	Inspector UV
Color filter/blue filter (468 nm ± 62 nm), PMMA	2050676	•	-	_
Color filter/green filter (544 nm ± 53 nm), PMMA	2050677	•	-	_
Color filter/red filter (> 548 nm), PMMA	2050675	•	•	-
Visible block filter (> 730 nm), PMMA	2061248	-	•	-

Plug connectors and cables

Connecting cable (female connector-open)

	Connection type head A	Connection type head B	Cable length	Part no.	Inspector white	Inspector infrared	Inspector UV
/	Female connector, M12, 12-pin, straight	Cable	2 m	6036555	•	•	•

Connection cable (male connector-male connector)

Connection type head A	Connection type head B	Special feature	Cable length	Part no.	Inspectorwhite		Inspectoruv
Connector, M12, 4-pin, straight, D-coded	Connector, RJ45, 8-pin, straight	Drag chain use	2 m	6034414	•	•	Þ

Test and monitoring tools

Description	Model name	Part no.	Inspectorwhite	Inspectorinfrared	Inspector UV
Inspector Viewer for Inspector I-/P-/PI-series	VSPV-22222	2057556	•	•	•

→ For additional accessories, please see page E-74







Product description

The LECTOR®62x is an industrial, compact image-based code reader with highly reliable identification of 1D, 2D and direct part mark (DPM) codes. Whether in motion or stationary, it can read even the poorest quality codes. Its compact housing ensures flexible integration in reduced spaces. Multiple on-board interfaces allow for universal network integration.

LECTOR®620 Professional with integrated aiming laser, automatic focus teach-in, green feedback LED and auto setup is intuitive to set up and reliable in performance even with poor code qualities.

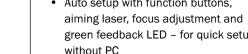
LECTOR®620 ECO, the price-attractive alternative for more simple applications and moderate conveyer speed.

LECTOR®620 High Speed, the specialist for fast packaging machines with high throughput at transport speeds up to 6 m/s.

LECTOR®620 DPM Plus, for codes on solar cells and very difficult DPM codes in automotive industry.

At a glance

- Decoding of most popular code types: 1D, 2D, direct part marking
- · Easy integration with industrial networks: serial, USB, several fieldbus technologies
- · Auto setup with function buttons, aiming laser, focus adjustment and without PC
- Compact design and industrial
- · Analysis tools include live image capturing, code verification and read rate view



green feedback LED - for quick setup

Your benefits

- · Intelligent decoding algorithms provide reliable reading performance for improved read rates and throughput
- IDpro facilitates integration with most popular industrial networks
- Intuitive setup with function buttons, auto setup, aiming laser, focus adjustment and green feedback LED reduces training and installation time and costs
- · Compact design and flexible interface connections make it easy to install in reduced spaces
- · Quick analysis of read rate performance and code quality allows for efficient control
- Cloning back-up systems ensure low machine downtime in the event of unexpected incidents

→ www.mysick.com/en/LECTOR62x

For more information, just enter the link or scan the QR code and get direct access to technical data, CAD design models, operating instructions, software, application examples and much more.









Additional information

Additional information	
Detailed technical data E-5	3
Ordering informationE-5	5
Dimensional drawings E-5	6
Field of viewE-5	7
Reading field diagramsE-5	9
Recommended accessories F-6	1



E

Detailed technical data

Features

	LECTOR®620 ECO	LECTOR®620	LECTOR®620 High Speed	LECTOR®620 DPM Plus
Focus	Adjustable focus	Professional Auto focus (during teac	<u> </u>	DPWI PIUS
Sensor	CMOS matrix sensor, gr	, 0	,	
Light source	Lighting LEDs: visible red light ($\lambda = 617 \pm 15 \text{ nm}$) Feedback spot: visible green light ($\lambda = 525 \pm 15 \text{ nm}$)	Lighting LEDs: visible red light (λ = 617 ± 15 nm), visible blue light (λ = 470 ± 15 nm) Feedback spot: visible green light (λ = 525 ± 15 nm) Aiming laser: visible red light (λ = 630 nm 680 nm) / lighting LEDs: invisible infrared light (λ = 850 ± 25 nm) Feedback spot: visible green light (λ = 525 ± 15 nm) Aiming laser: visible green light (λ = 630 nm 680 nm) (depending on type)	Lighting LEDs: visible red light $(\lambda = 617 \pm 15 \text{ nm})$, visible blue light $(\lambda = 470 \pm 15 \text{ nm})$ Feedback spot: visible green light $(\lambda = 525 \pm 15 \text{ nm})$ Aiming laser: visible red light $(\lambda = 630 \text{ nm} \dots 680 \text{ nm})$	Lighting LEDs: visible red light $(\lambda = 617 \pm 15 \text{ nm})$, visible blue light $(\lambda = 470 \pm 15 \text{ nm})$ Feedback spot: visible green light $(\lambda = 525 \pm 15 \text{ nm})$ Aiming laser: visible red light $(\lambda = 630 \text{ nm} \dots 680 \text{ nm})$ / lighting LEDs: visible blue light $(\lambda = 470 \pm 15 \text{ nm})$ Feedback spot: visible green light $(\lambda = 525 \pm 15 \text{ nm})$ Feedback spot: visible green light $(\lambda = 525 \pm 15 \text{ nm})$ Aiming laser: visible red light $(\lambda = 630 \text{ nm} \dots 680 \text{ nm})$ (depending on type)
MTBF	75,000 h			
LED class	1, radiance $L_{\rm B} < 10~{\rm kW/(m^2sr)}$ within 100 s, $L_{\rm R} < 28/{\rm a~kW/(m^2sr)}$ within 10 s At distance > 200 mm (IEC 62471 (2006-07) / EN 62471 (2008-09))	(IEC 62471 (2006-07) / EN 62471 (2008-09)) 0, Irradiance: $E_{\rm IR} < 100 \ {\rm W/m^2}$ within 1,000 s at distance \geq 200 mm (IEC 62471 (2006-07) / EN 62471 (2008-09)) (depending on type)		
Laser class	_		040.10 except for the to m June 24, 2007 (IEC 6	
Scanning frequency	25 Hz, WVGA resolution	60 Hz, WVGA resolution	1.	
Code resolution	≥ 0.1 mm ¹⁾			
Reading distance (at code resolution)	40 mm 1,500 mm (2	2.6 mm) ¹⁾	30 mm 500 mm (0.9 mm)	30 mm 500 mm (0.9 mm) ¹⁾

 $^{^{\}mbox{\tiny 1)}}\mbox{ Valid for Data Matrix, PDF417}$ and 1D codes with good printing quality.

ш		
П		
ш		
ш		
ш		

	LECTOR®620 ECO	LECTOR®620 Professional	LECTOR®620 High Speed	LECTOR®620 DPM Plus
Bar code types	,	PC / GTIN / EAN, Interleandabar, Code 32, Code 9	aved 2 of 5, Pharmacode 3	e, GS1 DataBar,
2D code types	Data Matrix ECC200, G QR code	Matrix ECC200, GS1 Data Matrix, PDF417, PDF417 Truncated, de		Data Matrix ECC200, GS1 Data Matrix, PDF417, QR code, PDF417 Truncated, Data Matrix SEMI PV29-0212 (depending on type)
Code qualification	-	On the basis of ISO/IEC 16022, ISO/IEC 15415, ISO/IEC 15416, ISO/IEC 18004		On the basis of ISO/IEC 16022, ISO/IEC 15415, ISO/IEC 18004, AIM DPM Quality Guideline
No. of codes per reading interval	1 50			
No. of characters per reading interval	500 (for multiplexer fur	nction in CAN operation)		
Internal image storage	135 MB			
Transport speed	2 m/s	4 m/s	6 m/s	4 m/s

Interfaces

	LECTOR®620 ECO	LECTOR®620 Professional	LECTOR®620 High Speed	LECTOR®620 DPM Plus
Serial (RS-232, RS-422)	v			
Function	Host, AUX			
Data transmission rate	300 Baud 115.2 kBa	aud, AUX: 57.6 kBaud (RS	S-232)	
USB	✔, USB 2.0			
Ethernet	-	✓		
Function	-	Host, AUX, image transr	nission	
Data transmission rate	-	10/100 Mbit		
Protocol	PROFINET (optional via external connection module CDM)	TCP/IP, FTP (image tran (optional via external co	,,	, ,
CAN bus	V			
Function	SICK CAN sensor netwo	ork (Master/Slave, Multip	lexer/Server)	
Data transmission rate	20 kbit/s 1 Mbit/s			
Protocol	CANopen, CSN (SICK C	AN Sensor Network)		
PROFIBUS DP	✓, optional via externa	I connection module (CDI	F600-2)	
Switching inputs	4 ("Sensor 1", "Sensor	2", 2 inputs via optional	CMC600 in CDB620/CD	0M420)
Switching outputs		4 (CDB620/CDM420: " 17-pin cable: "Result 1"		
Reading pulse	Switching inputs, non-powered, serial interface, CAN, auto pulse, presentation mode	to		
Optical indicators	16 LEDs (5 x status dis	play, 10 x LED bar graph,	1 green feedback spot)	
Acoustic indicators	Beeper/buzzer (can be	switched off, can be ass	igned a function to signa	al the result status)
Control elements	2 buttons (choose and	start/stop functions)		
Memory card	-	MicroSD memory card (flash card) max. 32 GB,	optional

E-54 VISION | SICK 8015547/2013-05-06

Mechanics/electronics

	LECTOR®620 ECO	LECTOR®620 Professional	LECTOR®620 High Speed	LECTOR®620 DPM Plus
Electrical connection	1 15-pin D-Sub HD male connector (0.9 m)	1 x M12, 17-pin male connector 1 x M12, 4-pin female connector Ethernet Cylindrical connectors		
Operating voltage	10 V DC 30 V DC			
Power consumption	Typ. 3 W			
Housing	Die-cast aluminum			
Housing color	Light blue (RAL 5012)			
Protection class	III			
Weight	170 g			
Dimensions	71 mm x 43 mm x 35.6	6 mm ¹⁾		

 $^{^{\}mbox{\tiny 1}}$ Swivel connector is 17.8 mm longer.

Ambient data

Electromagnetic compatibility (EMC)	EN 61000-6-2 (2006-03) / EN 61000-6-2 (2009-05)
Vibration resistance	EN 60068-2-6 (2008-02)
Shock resistance	EN 60068-2-27 (2009-05)
Electrical safety	EN 60950-1 (2006-04) / EN 60950-1/A11 (2009-03)
Ambient operating temperature	0 °C +50 °C
Storage temperature	-20 °C +70 °C
Permissible relative humidity	90 %, non-condensing
Ambient light safety	2,000 lx, on code

Ordering information

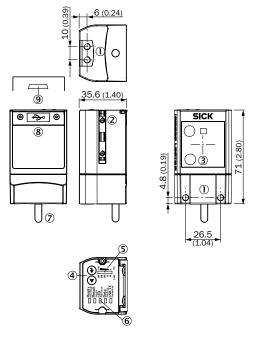
- Reading field: side
- Sensor resolution: 752 px 480 px WVGA
- Lens: integrated

Version	Internal lighting	Enclosure rating	Model name	Part no.	
LECTOR®620 ECO	Red	IP 65	ICR620E-H12013 ECO	1054507	
	Dod blue	IP 65	ICR620S-T11503 Professional	1050589	
LECTOR®620 Professional	Red, blue Infrared	,	IP 67	ICR620S-T11504 Professional	1054375
		IP 65	ICR620S-T16503 Professional	1058623	
LECTOR®620 High Speed	Red, blue	IP 65	ICR620H-T11503 High Speed	1055890	
LEGTOD®COO DDM Dive	Red, blue	IP 65	ICR620D-T11503 DPM Plus	1055891	
LECTOR®620 DPM Plus	Blue	IP 65	ICR620D-T17503 DPM Plus Solar	1060912	

Dimensional drawings

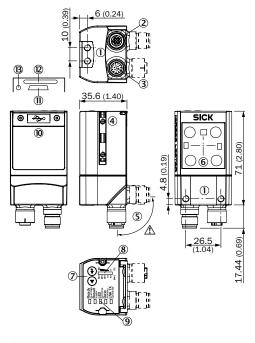
dimensions in mm (inch)

LECTOR®620 ECO



- ① Blind hole thread M5, 5 mm deep (4 x), for mounting
- ② Sliding nut M5, 5 mm deep (2 x), for mounting (as alternative)
- 3 Reading field
- 4 Function button (2 x)
- 3 Bar graph display
- $\ensuremath{\text{\textcircled{6}}}$ LED for status display (2 levels), 5 x
- $\ensuremath{{\ensuremath{\mathcal{T}}}}$ Cable with 15-pin D-sub HD male connector
- ® Cover (flap)
- 9 "Micro USB" connection

LECTOR®620 Professional LECTOR®620 High Speed LECTOR®620 DPM Plus

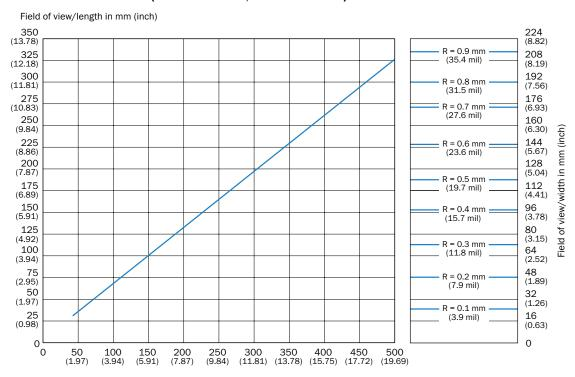


- $\ensuremath{\textcircled{1}}$ Blind hole thread M5, 5 mm deep (4 x), for mounting
- 2 "Ethernet" connection
- ③ "Power/Serial Data/CAN/I/O" connection
- 4 Sliding nut M5, 5 mm deep (2 x), for mounting (as alternative)
- Swivel connector unit
- 6 Reading field
- 7 Function button (2 x)
- 8 Bar graph display
- 10 Cover (flap)
- ① "Micro USB" connection
- [®] Slot for microSD memory card
- [®] LED for microSD memory card

E

Field of view

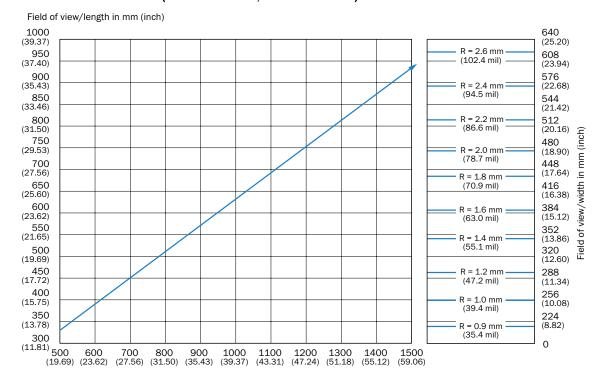
LECTOR®620 ECO LECTOR®620 Professional (ICR620S-T11504, ICR620S-T11503)



Reading distance/focus position in mm (inch)

R = resolution

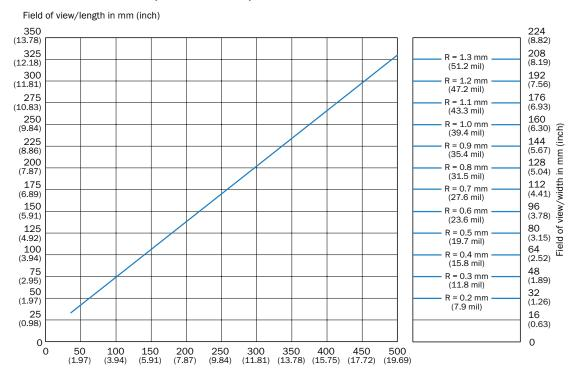
LECTOR®620 ECO LECTOR®620 Professional (ICR620S-T11504, ICR620S-T11503)



Reading distance/focus position in mm (inch)

R = resolution

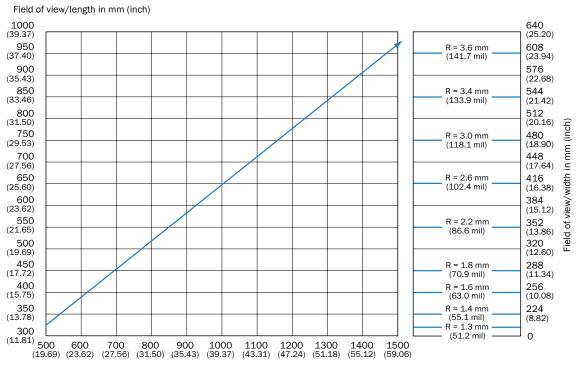
LECTOR®620 Professional (ICR620S-T16503)



Reading distance/focus position in mm (inch)

R = resolution

LECTOR®620 Professional (ICR620S-T16503)

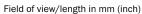


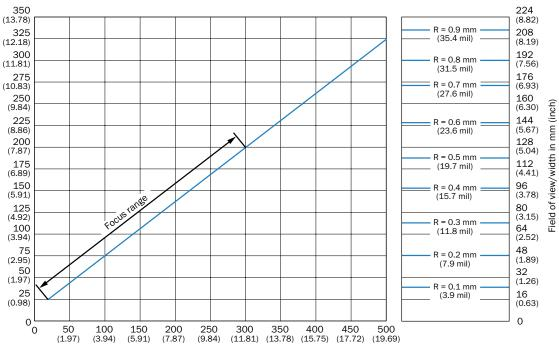
Reading distance/focus position in mm (inch)

R = resolution

E

LECTOR®620 High Speed





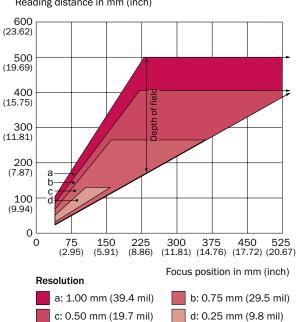
Reading distance/focus position in mm (inch)

R = resolution

Reading field diagrams

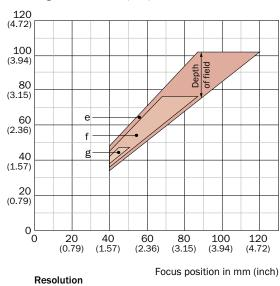
LECTOR®620 ECO **LECTOR®620 Professional** (ICR620S-T11504, ICR620S-T11503)

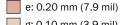
Reading distance in mm (inch)



LECTOR®620 ECO **LECTOR®620 Professional** (ICR620S-T11504, ICR620S-T11503)

Reading distance in mm (inch)

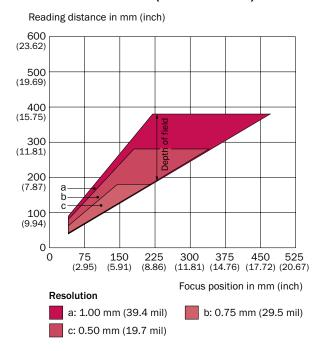




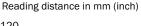
f: 0.15 mm (5.9 mil)

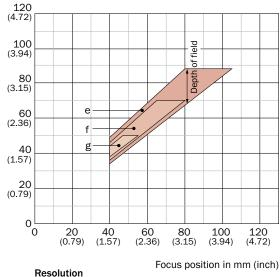
LECTOR®62x Vision sensors

LECTOR®620 Professional (ICR620S-T16503)



LECTOR®620 Professional (ICR620S-T16503)



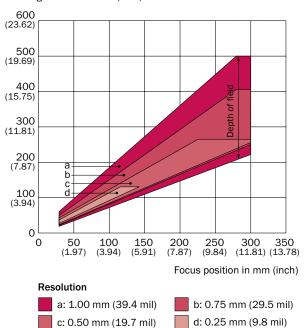


Resolution



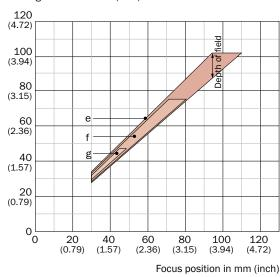
LECTOR®620 High Speed

Reading distance in mm (inch)



LECTOR®620 High Speed

Reading distance in mm (inch)

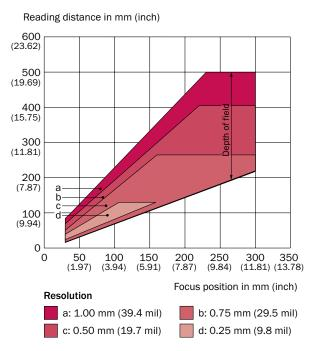


Resolution

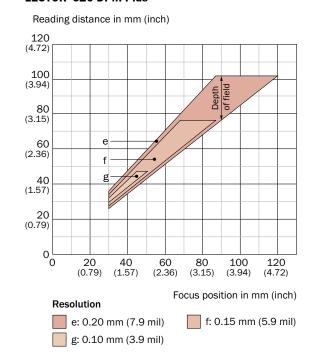




LECTOR®620 DPM Plus



LECTOR®620 DPM Plus



Recommended accessories

Modules

	Description	Model name	Part no.	LECTOR®62x ECO LECTOR®62x
Illustration may differ	Small connection module for one sensor, 4 cable glands, base for CMC600	CDB620-001	1042256	• •
3227	Fieldbus proxy/gateway for connecting identification sensors to PROFIBUS-DP networks (PROFIBUS interface 2 x M12, male connector/female connector, 5-pin)	CDF600-2100	1058965	• •
. 222: 1111	Fieldbus proxy/gateway for connecting identification sensors to PROFIBUS-DP networks (PROFIBUS interface 1 x D-Sub, female connector, 9-pin)	CDF600-2103	1058966	• •

Mounting brackets/plates

Mounting brackets

	Description	Part no.	LECTOR®62x ECO	LECTOR®62x
Ti de la constant de	Mounting bracket (simple bracket)	2020410	•	•

LECTOR®62x Vision sensors

Plug connectors and cables

Connection cable (male connector-male connector)

• Cable length: 2 m

	Signal type	Connection type head A	Connection type head B	Special feature	Part no.	LECTOR®62x ECO	LECTOR®62x
No.	Fab	Connector, M12, 4-pin, D-coded	Connector, M12, 4-pin	-	6034420	-	•
The second	Ethernet	Connector, M12, 4-pin, straight, D-coded	Connector, RJ45, 8-pin, straight	Drag chain use	6034414	-	•
60	USB 2.0	Connector, USB-A	Connector, Micro-B	-	6036106	•	•

Connection cable (male-female connector)

	Connection type head A	Connection type head B	Description	Cable length	Part no.	LECTOR®62x ECO	LECTOR®62x
1	Female connector, M12, 17-pin, straight	Connector, D-Sub, 15-pin, straight	To connection module CDx (except CDB650)	2 m	2055419	-	•

→ For additional accessories, please see page E-74

Е

E-62 VISION | SICK 8015547/2013-05-06

Ε



Nonstop code reading flexibility





Product description

The LECTOR®65x image-based code reader from SICK provides maximum performance and optimum throughput in logistics and factory automation. With a frame repetition rate of 40 Hz and real-time decoding, the LECTOR®65x can reliably identify 1D, 2D and directly marked codes at the highest possible speed. The 2/4 megapixel image resolution offers a large field of view. Combined with the dynamic focus, maximum flexibility in code positioning, object height and

transport speed is achieved. The intuitive device equipment – featuring function buttons, auto setup, an aiming laser, an acoustic feedback signal, and a green feedback LED – reduce the amount of work required for training and installation. The microSD memory card can be used to store images or back-up copies of parameters. Due to SICK's ID*pro* feature, the LECTOR®65x can be integrated into any industrial network.

At a glance

- 2/4 megapixel resolution; high frame repetition rate of 40 Hz
- Dynamic focus adjustment from object to object
- Integrated high-power LED illumination
- Function button, aiming laser, optical and acoustic feedback signal
- · Intelligent, rapid decoding algorithms
- MicroSD memory card for storing images and back-up copies of parameters

Your benefits

- Highly flexible code position, object height, and transport speed due to a large field of view and dynamic focus
- Cost-effective, straightforward, modular integration of multiple devices adapted to the width of the conveyor belt
- Minimum training and installation work due to intuitive device equipment that includes function buttons, auto setup, integrated illumination, an aiming laser, an acoustic feedback signal, and a green feedback LED
- Intelligent decoding algorithms ensure maximum reading performance and high package throughput, even with codes that are difficult to read
- SICK IDpro platform facilitates quick and easy integration into numerous industrial networks



Additional information

Detailed technical data......E-65

Ordering information.....E-66

Dimensional drawingsE-67

Recommended accessoriesE-67

→ www.mysick.com/en/LECTOR65x

For more information, just enter the link or scan the QR code and get direct access to technical data, CAD design models, operating instructions, software, application examples and much more.



E-64 VISION | SICK 8015547/2013-05-06

Detailed technical data

Features

	LECTOR®652 Flex	LECTOR®652 Dynamic Focus	LECTOR®654 Flex	LECTOR®654 Dynamic Focus
Focus	Manually adjustable focus (C-mount)	Dynamic focus control	Manually adjustable focus (C-mount)	Dynamic focus control
Sensor	CMOS matrix sensor, gr	ray scale values		
Light source	Lighting LEDs: - (to be ordered separately as accessory) Aiming laser: visible red light (λ = 630 nm 680 nm)	Lighting LEDs: white $(\lambda = 6000 \pm 500 \text{ K})$ Feedback spot: visible green light $(\lambda = 525 \pm 15 \text{ nm})$ Aiming laser: visible red light $(\lambda = 630 \text{ nm} \dots 680 \text{ nm})$	Lighting LEDs: - (to be ordered separately as accessory) Aiming laser: visible red light (λ = 630 nm 680 nm)	Lighting LEDs: white $(\lambda = 6000 \pm 500 \text{ K})$ Feedback spot: visible green light $(\lambda = 525 \pm 15 \text{ nm})$ Aiming laser: visible red light $(\lambda = 630 \text{ nm} \dots 680 \text{ nm})$
Laser class	Complies with CFR 104 from June 24, 2007 (IE	0.10 except for the toler C 60825-1 (2007-6))	ance according to Laser	Notice No. 50
Scanning frequency	70 Hz, at 2 megapixels resolution	70 Hz, at 2 megapixels resolution	40 Hz, at 4 megapixels resolution	40 Hz, at 4 megapixels resolution
Code resolution	≥ 0.1 mm ¹⁾	≥ 0.12 mm ²⁾	≥ 0.1 mm ¹⁾	≥ 0.12 mm ²⁾

¹⁾ Depends on lens used.

Performance

Bar code types	GS1-128 / EAN 128, UPC / GTIN / EAN, Interleaved 2 of 5, Pharmacode, GS1 DataBar, Code 39, Code 128, Codabar, Code 32, Code 93
2D code types	Data Matrix ECC200, GS1 Data Matrix, PDF417, QR code, MaxiCode
Code qualification	On the basis of ISO/IEC 16022, ISO/IEC 15415, ICO/IEC 18004
Internal image storage	512 MB

Interfaces

Serial (RS-232, RS-422)	V
Function	Host, AUX
Data transmission rate	300 Baud 115.2 kBaud, AUX: 57.6 kBaud (RS-232)
USB	✓ , USB 2.0
Ethernet	V
Function	Host, AUX, Image transmission
Data transmission rate	10/100/1,000 Mbit/s
Protocol	TCP/IP, FTP (image transmission), EtherNet/IP, PROFINET (optional via external connection module CDF600-2)
CAN bus	V
Function	SICK CAN sensor network (Master/Slave, Multiplexer/Server)
Data transmission rate	20 kbit/s 1 Mbit/s
Protocol	CSN (SICK CAN Sensor Network)
PROFIBUS DP	✓, optional via external connection module (CDF600-2)
Switching inputs	4 ("Sensor 1", "Sensor 2", 2 inputs via optional CMC600 in CDB650/CDM420)
Switching outputs	6 (CDB650: "Result 1", "Result 2", "Result 3", "Result 4", 2 external outputs via CMC600 or CDM420: "Result 1", "Result 2", 2 external outputs via CMC600 or cable with open end: "Result 1", "Result 2", "Result 3", "Result 4")
Reading pulse	CAN, Ethernet, non-powered, switching inputs, serial interface, presentation mode, auto pulse

²⁾ Depends on distance.

Optical indicators	21 LEDs (10 x status display, 10 x LED bar graph, 1 green feedback spot)
Acoustic indicators	Beeper/buzzer (can be switched off, can be assigned a function to signal the result status)
Control elements	2 buttons (choose and start/stop functions)
Memory card	MicroSD memory card (flash card) max. 32 GB, optional

Mechanics/electronics

	LECTOR®652 Flex	LECTOR®652 Dynamic Focus	LECTOR®654 Flex	LECTOR®654 Dynamic Focus
Electrical connection	1 x M12, 17-pin male connector (serial, CAN, I/Os) 2 x M12, 8-pin female connector (Ethernet, P1 not yet with function)			
Operating voltage	18 V DC 30 V DC			
Power consumption	18 W			
Housing	Die-cast aluminum			
Housing color	Light blue (RAL 5012)			
Protection class	III			
Weight	635 g	963 g	635 g	963 g
Dimensions	142 mm x 89 mm x 46 m ¹⁾	142 mm x 89 mm x 106 m	142 mm x 89 mm x 46 m ¹⁾	142 mm x 89 mm x 106 m

 $^{^{\}mbox{\tiny 1)}}$ Only housing without lens and protective hood.

Ambient data

Electromagnetic compatibility (EMC)	EN 61000-6-2 (2006-03) / EN 61000-6-2 (2009-05)
Shock resistance	EN 60068-2-6
Electrical safety	EN 60950-1 (2006-04) / EN 60950-1/A11 (2009-03)
Ambient operating temperature	0 °C +50 °C
Storage temperature	-20 °C +70 °C
Permissible relative humidity	± 90 %, non-condensing
Ambient light safety	2,000 lx, on code

Ordering information

- Reading field: side
- Enclosure rating: IP 65

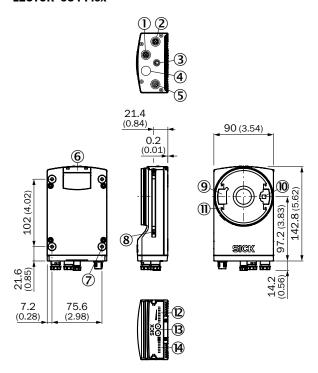
Version	Sensor resolution	Lens	Internal lighting	Model name	Part no.
LECTOR®652 Flex	2,048 px 1,088 px	Exchangeable (C-mount), to be ordered separately as accessory	-	V2D652R-MCXXA6	1063404
LECTOR®652 Dynamic Focus	2,048 px 1,088 px	Integrated	White	V2D652R-MEWHA6	1063405
LECTOR®654 Flex	2,048 px 2,048 px	Exchangeable (C-mount), to be ordered separately as accessory	-	V2D654R-MCXXA6	1060892
LECTOR®654 Dynamic Focus	2,048 px 2,048 px	Integrated	White	V2D654R-MEWHA6	1060893

E-66 VISION | SICK 8015547/2013-05-06



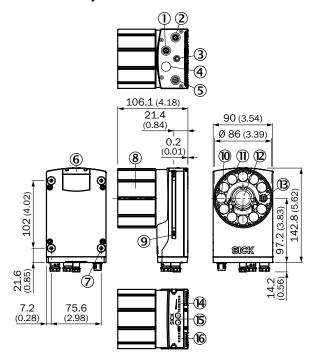
dimensions in mm (inch)

LECTOR®652 Flex LECTOR®654 Flex



- ① P1 connection, no function, planned "Ethernet", depending on type
- 2 P3 connection "Ethernet"
- 3 X2 "USB" connection
- 4 P2 (no function)
- ⑤ X1 "Power/Serial Data/CAN/I/O" connection
- © Cover (flap) for the slot of the microSD memory card
- $\ensuremath{\mathfrak{T}}$ Blind hole thread M5, 5 mm deep (4 x), for mounting
- Sliding nut M5, 5.5 mm deep (2 x), for mounting
 Plug connector for connecting the integrated lighting
- 10 Outlet, aiming laser
- 1 Blind hole thread M2.5, 5.5 mm deep (4 x), for mounting the lighting fixture
- 2 Bar graph display
- ® Function button (2 x)
- $\textcircled{\textbf{M}}$ LED for status display (2 levels), 10 x


LECTOR®652 Dynamic Focus LECTOR®654 Dynamic Focus



- ① P1 connection, no function, planned "Ethernet", depending on type
- 2 P3 connection "Ethernet"
- ③ X2 "USB" connection or "lighting connection", depending on type
- 4 P2 (no function)
- (5) X1 "Power/Serial Data/CAN/I/O" connection
- **6** Cover (flap) for the slot of the microSD memory card
- 7 Blind hole thread M5, 5 mm deep (4 x), for mounting
- 8 Lens and lighting protective cover
- 9 Sliding nut M5, 5.5 mm deep (2 x), for mounting
- 10 Green feedback LED
- $^{\circledR}$ Ring light
- Lens
- ® Outlet, aiming laser
- (4) Bar graph display
- (5) Function button (2 x)
- 6 LED for status display (2 levels), 10 x

Recommended accessories

Lens and accessories



Modules

Description	Model name	Part no.	LECTOR®65x Flex	LECTOR®65x Dynamic Focus
Connection device basic for connecting one sensor with 2 A fuse, 5 cable glands and RS-232 interface to sensor via M12, 17-pin female connector, all outputs available on screw/spring-loaded terminals, including trigger unit functionality for external illumination of LECTOR®65x	CDB650-204	1064114	•	•

Plug connectors and cables

Connection cable (male connector-male connector)

Signal type	Connection type head A	Connection type head B	Cable length	Part no.	LECTOR®65x Flex LECTOR®65x Dynamic Focus
USB 2.0	Male connector, M8, 8-pin, straight, X-coded	Male connector, USB-A, 4-pin, straight	2 m	6051164	• •
Ethernet	Male connector, M12, 8-pin, straight, X-coded	Male connector, RJ45, 8-pin, straight	2 m	6049728	• •

Connection cable (male connector-female connector)

Connection type head A	Connection type head B	Description	Special feature	Authorizations	Cable length	Part no.	LECTOR®65x Flex	LECTOR®65x Dynamic Focus
Male connector, M12, 17-pin, straight, A-coded	Female connector, M12, 17-pin, straight	To connection module CDB650	Suitable for 2 A, adapted color coding of open conductor heads	Ecolab	3 m	6051194	•	•

→ For additional accessories, please see page E-74

Е

E-68 VISION | SICK 8015547/2013-05-06







The color vision sensors perform fast and reliable color detection within a large field of view compared to point color sensors. The CVS2 can store of up to fifteen reference colors for detection, sorting and identification. The 2-color match feature give a reliable inspection by securing that two pre-defined colors are present. The user-defined color

thresholds do not only verify that the color is present but also ensure correct fill level of the color. The integrated color display makes it easy to supervise the configuration of the application. With some additional key clicks on the integrated keypad, it is easy to fine tune the color area and the color variance.

At a glance

- Color inspection and sorting on large fields of view
- Inspecting one color, minimum and maximum fill
- 2-color matching
- Sorting up to 15 colors
- Reference capacity of 15 color configurations
- Parameter up- and download to PC
- Compact IP-67 rated housing with integrated display for configuration and monitoring
- · Different variants for different fields of view and working distances

Your benefits

- · The support for large fields of view ensures reliable color sorting even if your part varies in position
- The minimum and maximum fill tolerance ensures you that there is always correct fill of color on your part before it leaves your line
- · The 2-color matching ensures you reliable result on multi-colored objects
- The reference capacity of 15 color configurations gives you the most economic solution for batch production
- Store and restore the configuration from PC will save you time in every repetitive machine installation



Additional information

Detailed technical data. E-71 Ordering information.....E-72 Dimensional drawing E-72 Recommended accessories E-73

→ www.mysick.com/en/CVS2

For more information, just enter the link or scan the QR code and get direct access to technical data, CAD design models, operating instructions, software, application examples and much more.



VISION | SICK

8015547/2013-05-06

Detailed technical data

Features

Task	Inspection
Technology	2D, snapshot, image analysis, color
Toolset	Color inspection, color sort, 2-color match
Sensor	CMOS matrix sensor, color values
Focus	Fixed focus
Light source	White
LED class	Risk group 1 (low risk, IEC62471 : 2006)
Spectral range	Approx. 400 nm 750 nm
Offline support	Configuration

Performance

Maximum performance	200 frames/s
Typical performance	38 frames/s
Number of inspections	1
Reference images	15
Resolution	208 px x 236 px x 3 px (RGB)

Interfaces

Operator interfaces	External or integrated display		
Configuration software	CVS device software, CVS2 Dataloader (PC)		
Communication interface	RS-232		
Digital inputs	HIGH (corresp. 8 V)		
Configurable inputs	External trigger, reference object selection, external teach		
Digital outputs	NPN / PNP (depending on type)		
Configurable outputs	Auxiliary, sorting		
Output current	< 100 mA		
Default outputs	Pass		
Control elements	5 buttons (setup)		

Mechanics/electronics

Connectors	I/O + Vs: cable, 8-wire, 2 m, HRS, 6-pin for external lighting/monitor
Supply voltage min max	12 V 24 V
Ripple	< 5 V _{pp}
Current consumption	< 220 mA, (at 24 V), without output load
Enclosure rating	IP 67
Housing material	ABS, acryl glass, polycarbonate
Weight	180 g
Dimensions (L x W x H)	95 mm x 42 mm x 34 mm
Lens	Integrated

Ambient data

Ambient operating temperature	0 °C +40 °C ¹)
Ambient storage temperature	-20 °C +70 °C ¹⁾

 $^{^{\}mbox{\tiny 1)}}$ Rel. humidity: 35 % ... 85 %, 95 % at storage.

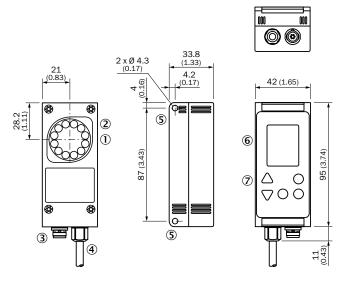
Ε

Ordering information

Digital outputs	Working distance internal illumination (min max.)	Field of view internal illumination	Model name	Part no.
	210 mm 270 mm	40 mm x 50 mm 55 mm x 65 mm	CVS2-N112	1027329
NPN	90 mm 150 mm	40 mm x 50 mm 65 mm x 75 mm	CVS2-N122	1027330
	50 mm 100 mm	50 mm x 65 mm 100 mm x 115 mm	CVS2-N142	1027331
PNP	210 mm 270 mm	40 mm x 50 mm 55 mm x 65 mm	CVS2-P112	1027332
	90 mm 150 mm	40 mm x 50 mm 65 mm x 75 mm	CVS2-P122	1027333
	50 mm 100 mm	50 mm x 65 mm 100 mm x 115 mm	CVS2-P142	1027334

Dimensional drawing

dimensions in mm (inch)



- ① Front screen
- ② Lighting
- 3 Connection: External lighting/monitor/PC
- 4 Connection cable
- S Fixing hole
- 6 Color display
- 7 Input keypad

E

E-72 VISION | SICK 8015547/2013-05-06

CVS2

Recommended accessories

Test and monitoring tools

Description	Model name	Part no.
Color vision monitor, external operating unit including keyboard and monitor with 1.5" LCD color display, Hirose plug connector to CVS	CVS-M1	1026355

Plug connectors and cables

Connection cable (female connector-female connector)

	Connection type head A	Connection type head B	Description	Cable length	Part no.
	Female connector, D-Sub, 9-pin, straight	Female connector, HRS, 6-pin, straight	Connection cable for CVS data transfer	2 m	6029801
66	Female connector, HRS, 6-pin, straight	Male connector, HRS, 6-pin, straight	Extension cable for CVS-M1	3 m	6028659

[→] For additional accessories, please see page E-74

Ε

Accessories

Device protection (mechanical)

Front screen protection

Description	Part no.	Inspector white	Inspector infrared	Inspector UV	LECTOR®62x ECO	LECTOR®62x	LECTOR®65x Flex	LECTOR®65x Dynamic Focus	CVS white
Model and the second for discrete manufactor in front of front agreement and arise									
Weld spark guard for direct mounting in front of front screen on device including fixing screws	2065807	-	-	-	•	•	-	-	_

Protective caps

Description	Part no.	Inspectorwhite	Inspectorinfrared	Inspector UV	LECTOR®62x ECO	LECTOR®62x	LECTOR®65x Flex	LECTOR®65x Dynamic Focus	CVS white
IP-65 sealing rubber for extension cables with 15-pin D-Sub plug connection (6010075 and 6020092)	4038847	-	_	-	•	•	•	•	-

Illuminations

LED

	Description	Model name	Part no.	Inspector white	Inspector infrared	Inspector UV	LECTOR®62x ECO	LECTOR®62x	LECTOR®65x Flex	LECTOR®65x Dynamic Focus	CVS white
0	Ring lighting, bright field spot, white lighting color, lighting distance 100 mm 350 mm	ICL110-F142	1027286	•	•	•	-	-	-	-	-
	Ring lighting, bright field, red lighting color, lighting distance 0.2 m 1 m $$	ICL170-F222	1048371	•	•	•	•	•	-	-	-
	Ring illumination, bright field, red lighting color, lighting distance 200 mm 1.5 m $$	ICL260-F222	1052495	•	•	•	•	•	-	-	-
(0)	Ring lighting, bright field, red lighting color, lighting distance 200 mm 1.1 m $$	ICL280-F222	1052472	•	•	•	•	•	-	-	-
	Ring lighting, bright field spot, infrared lighting color, lighting distance 0.2 m 2 m, temperature 0 +40 °C	ICL300-F202S01	1047957	-	•	-	•	•	-	-	-
	Ring lighting, bright field spot, red lighting color, lighting distance 0.2 m 2 m, temperature 0 $+40$ °C	ICL300-F222	1046820	•	•	•	•	•	-	-	-

E-74 VISION | SICK 8015547/2013-05-06

	Description	Model name	Part no.	Inspectorwhite	Inspector infrared	InspectorUV	LECTOR®62x ECO	LECTOR®62x	LECTOR®65x Flex	LECTOR®65x Dynamic Focus	CVS white
	Integratable lighting, lighting color white, suitable for lenses with a focal length of 12.5 mm and 16 mm	Integratable lighting	On request	-	-	-	-	-	•	-	-
	Integratable lighting, lighting color white, suitable for lenses with a focal length of 25 mm and 35 mm	Integratable lighting	On request	-	-	-	-	-	•	-	-
	Integratable lighting, lighting color white, suitable for lenses with a focal length of 50 mm and 75 mm	VI83I-WH2023M0	2069099	-	-	-	-	-	•	-	-
	UV illumination, light source ultraviolet, 370 nm, external diameter 62 mm	VI35S-UV0015A2	6051200	-	-	-	•	•	-	-	-
The second second	VLR Trigger Unit to connect and control VLR lights via camera	VLR Trigger unit	6037290	•	•	•	-	-	-	-	-
The last of the la	Bar light, light source white, outer dimension 109 x 28 mm	VLR-10BR1111	6035959	•	•	•	•	•	•	•	-
-	Spot lighting set, white lighting color, incl. 24 V power supply (in 24 V, out max. 7 V)	VLR-10PL1011P01	6037795	•	•	•	•	•	•	•	-
	Dark field light, light source white, outer dimension 138 x 102 mm	VLR-10RD1311	6037800	•	•	•	•	•	•	•	-
	Square ring light, light source white, outer dimension 70 x 70 mm $$	VLR-10RK0211	6035958	•	•	•	•	•	•	•	-
	Bar light, light source blue, 470 nm, outer dimension 109 x 28 mm	VLR-47BR1111	6035960	•	•	•	•	•	•	•	-
	Spot lighting set, blue lighting color, incl. 24 V power supply (in 24 V, out max. 7 V)	VLR-47PL1011P01	6037797	•	•	•	•	•	•	•	-
	Ring light, light source blue, 470 nm, outer diameter 90 mm	VLR-47RL0411	6037792	•	•	•	•	•	•	•	-
	Bar light, light source green, 525 nm, outer dimension 109 x 28 mm	VLR-52BR1111	6035961	•	•	•	•	•	•	•	-
	Spot lighting set, green lighting color, incl. 24 V power supply (in 24 V, out max. 7 V)	VLR-52PL1011P01	6037796	•	•	•	•	•	•	•	-
	Back light, light source red, 660 nm, outer dimension 60 x 58 mm	VLR-66BL0511	6041961	•	•	•	•	•	•	•	-
5	Back light, light source red, 660 nm, outer dimension 120 x 118 mm	VLR-66BL1611	6041962	•	•	•	•	•	•	•	-
	Bar light, light source red, 660 nm, outer dimension 109 x 28 mm	VLR-66BR1111	6035962	•	•	•	•	•	•	•	-
0	Coaxial light, light source red, 660 nm, outer dimension 73 x 70 mm	VLR-66CA0311	6035964	•	•	•	•	•	•	•	-
	Flat dome light, light source red, 660 nm, outer dimension 143 x 143 mm	VLR-66FD1511	6035965	•	•	•	•	•	•	•	-
	Spot lighting set, red lighting color, incl. 24 V power supply (in 24 V, out max. 7 V)	VLR-66PL1011P01	6037794	•	•	•	•	•	•	•	-
	Low angle light, light source red, 660 nm, outer diameter 134 mm	VLR-66RA1211	6035963	•	•	•	•	•	•	•	-



Lens and accessories

	Description	Model name	Part no.	Inspectorwhite	Inspectorinfrared	Inspector UV	LECTOR®62x ECO	LECTOR®62x	LECTOR®65x Flex	LECTOR®65x Dynamic Focus	CVS white
6	Interchangeable lens, focal length 6 mm, including distance ring	OBJ-B06025BA	2049668	•	•	•	-	-	-	-	-
	Interchangeable lens, focal length 8 mm, including distance ring	M12 lens focal length 8 mm	2056692	•	•	•	-	-	-	-	_
	Interchangeable lens, focal length 10 mm, including distance ring	OBJ-B10028BA	2049415	•	•	•	-	-	-	-	-
6	Interchangeable lens, focal length 16 mm, including distance ring	OBJ-B16018BA	2049418	•	•	•	-	-	-	-	_
	Transparent front screen, glass	Front window, Inspector Flex (glass)	2052266	•	•	•	-	-	-	-	_
	Transparent front screen, PMMA	Front window, Inspector Flex (plastic)	2050690	•	•	•	-	-	-	-	-
	Tool for changing front screen and lens on Inspector Flex	Tool for front window, Inspector Flex	2050703	•	•	•	-	-	-	-	-
	Replaces the front window and creates even and homogeneous illumination. For shiny surfaces. Includes adapter ring and O-ring.	Inspector Flex Dome	2050678	•	•	-	-	-	-	-	-
	LECTOR®620 dome accessories for glossy and curved surfaces inclusive bracket and mounting material	Dome accessory	2063093	-	-	-	•	•	-	-	-

E-76 VISION | SICK 8015547/2013-05-06

Accessories

	Description	Model name	Part no.	Inspectorwhite	Inspector infrared	Inspector UV	LECTOR®62x ECO	LECTOR®62x	LECTOR®65x Flex	LECTOR®65x Dynamic Focus	CVS white
	Lens 1", focal length 16 mm, lens aperture 1.4 – 16	C-mount lens	5327523	-	-	-	-	-	•	-	-
	Lens 1", focal length 35 mm, lens aperture 1.4 – 16	C-mount lens	5327525	-	-	-	-	-	•	-	-
	Lens 1", focal length 25 mm, lens aperture 1.4 – 16	C-mount lens	5327524	-	-	-	-	-	•	-	-
	Lens 1", focal length 12.5 mm, lens aperture 1.4 - 16	C-mount lens	5327522	-	-	-	-	-	•	-	_
Illustration may differ	Lens 1", focal length 75 mm, lens aperture 1.4 - 16	C-mount lens	5327527	-	-	-	-	-	•	-	-
	Lens 1", focal length 50 mm, lens aperture 1.4 - 16	C-mount lens	5327526	-	-	-	-	-	•	-	-
	Lens protective hood, enclosure rating IP 65, length 74.5 mm, glass window	Optic protective hood	2066565	-	-	-	-	-	•	-	-
	Optic kit 01 including lens with a focal length of 12.5 mm, white lighting, distance bracket and protective hood	Optic kit 01	1064791	-	-	-	-	-	•	-	-
	Optic kit 02 including lens with a focal length of 16 mm, white lighting, distance bracket and protective hood	Optic kit 02	1064792	-	-	-	-	-	•	-	-
00	Optic kit 03 including lens with a focal length of 25 mm, white lighting, distance bracket and protective hood	Optic kit 03	1064793	-	-	-	-	-	•	-	_
7	Optic kit 04 including lens with a focal length of 35 mm, white lighting, distance bracket and protective hood	Optic kit 04	1064794	-	-	-	-	-	•	-	-
	Optic kit 05 including lens with a focal length of 50 mm, white lighting, distance bracket and protective hood	Optic kit 05	1064776	-	-	-	-	_	•	-	-
	Optic kit 06 including lens with a focal length of 75 mm, white lighting, distance bracket and protective hood	Optic kit 06	1064777	-	-	-	-	-	•	-	-

Ε

Modules

	Description	Model name	Part no.	Inspector white	Inspector infrared	Inspector UV	LECTOR®62x ECO	LECTOR®62x	LECTOR®65x Flex	LECTOR®65x Dynamic Focus	CVS white
	I/O box extension with 2 ethernet ports enabling switch functionality, number of logical input = 4, output = 8 $^{1)}$	I/O box extension, 4 in/8 out	6037654	•	•	•	_	_	-	-	-
A.	I/O module to add logical output to the I/O box extension, number of logical output = 8, only usage with accessory 6037654	I/O extension module, 8 out	6037750	•	•	•	-	-	-	-	-
	I/O module to extend the number of digital inputs in combination with I/O box extension. Number of digital inputs = 2, only usage with accessory 6037654	I/O module, 2 extra digital inputs	6039038	•	•	•	-	-	-	-	-
	Small connection module for one sensor, 4 cable glands, base for CMC600	CDB620-001	1042256	-	-	-	•	•	-	-	-
Illustration may differ	Small connection module for one sensor, 2 cable glands, 2 x M12 connector/female connector for CAN, base for CMC600	CDB620-101	1042257	-	-	-	•	•	-	-	-
	Small connection module for a sensor, 5 cable glands, female connector for CMC cloning module	CDB620-201	1042258	-	-	-	•	•	-	-	-
	Connection device basic for connecting one sensor with 2 A fuse, 5 cable glands and RS-232 interface to sensor via M12, 17-pin female connector, all outputs available on screw/spring-loaded terminals, including trigger unit functionality for external illumination of LECTOR®65x	CDB650-204	1064114	-	-	-	-	-	•	•	_
222.	Fieldbus proxy/gateway for connecting identification sensors to PROFIBUS-DP networks (PROFIBUS interface 2 x M12, male connector/female connector, 5-pin)	CDF600-2100	1058965	-	-	-	•	•	-	-	-
·	Fieldbus proxy/gateway for connecting identification sensors to PROFIBUS-DP networks (PROFIBUS interface $1\mathrm{x}$ D-Sub, female connector, 9-pin)	CDF600-2103	1058966	-	-	-	•	•	-	-	-
AAR .	Modular connection module for one sensor	CDM420-0001	1025362	-	-	-	•	•	-	-	-
Illustration may differ	Modular connection module for two sensors	CDM420-0004	1028487	-	-	-	•	•	-	_	-
AAA.	Modular connection module for one sensor, 2 A fuse	CDM420-0006	1058634	-	-	-	-	-	•	•	-

 $^{^{\}mbox{\tiny 1)}}$ Not supported by EtherCAT variant.

E-78 VISION | SICK 8015547/2013-05-06

	Description	Model name	Part no.	Inspectorwhite	Inspectorinfrared	Inspector UV	LECTOR®62x ECO	LECTOR®62x	LECTOR®65x Flex	LECTOR®65x Dynamic Focus	CVS white
	Modular connection module for two sensors, 2 A fuse	CDM420-0007	1060324	-	-	-	-	-	•	ullet	_
1100	Modular connection module for one sensor, Host and AUX interface available on face plate	CDM420-0101	1025364	-	-	-	•	•	-	-	-
Illustration may differ	Kit: modular connection module for one sensor, Host and AUX interface available on face plate, power sup- ply CMP400, US power cord	CDM420-0102	1026220	-	-	-	•	•	-	-	_
	Modular connection module for one sensor, additional M12 female connector for PROFINET on face plate	CDM425-00034094	1048488	-	-	-	•	•	-	-	-
Illustration may differ	Modular connection module for two sensors, additional M12 female connector for PROFINET on face plate. Reduction of cable glands from 6 to 4, M12 female connector for CAN bus and M12 male connector for connection to power supply on front side	CDM425-10234094	1050643	_	-	-	•	•	-	-	-

Mounting brackets/plates

Mounting brackets

Description	Part no.	Inspector white	Inspector infrared	Inspector UV	LECTOR®62x ECO	LECTOR®62x	LECTOR®65x Flex	LECTOR®65x Dynamic Focus	CVS white
Mounting bracket Inspector, angled	2045167	•	•	•	-	-	-	-	-
Bracket with adapter board	2042902	_	-	_	•	•	-	-	-
Mounting bracket (simple bracket)	2020410	_	-	-	•	•	-	-	-
Mounting bracket to mount the ICL illuminations	2063992	-	-	-	•	•	-	-	-
Mounting bracket	2069169	-	-	-	-	-	•	•	_
Distance bracket for mounting integratable lighting, length 51.3 mm	2069007	-	-	-	-	-	•	-	-

Mounting plates

	Description	Model name	Part no.	Inspector white	Inspector infrared	Inspector UV	LECTOR®62x ECO	LECTOR®62x	LECTOR®65x Flex	LECTOR®65x Dynamic Focus	CVS white
Q	Standard bracket inspector for mounting the ICL illuminations or an external standard filter	BEF-AP-EPA	2045397	•	•	•	-	-	_	-	-
F- 12-231	Flat Inspector adapter plate with mounting holes matching both the Inspector vision sensor and the VLR-66BL1611 backlight. Additional holes for 2 x M6 and 2 x M8 screws.	BEF-AP-Inspector	2063780	•	•	•	-	-	-	-	-

Optical filters

Description	Model name	Part no.	Inspector white	Inspector infrared	Inspector UV	LECTOR® 62x ECO	LECTOR®62x	LECTOR®65x Flex	LECTOR®65x Dynamic Focus	CVS white
Color filter/blue filter (468 nm ± 62 nm), PMMA	Inspector Flex blue color filter	2050676	•	-	-	-	-	-	-	_
Color filter/green filter (544 nm ± 53 nm), PMMA	Inspector Flex green color filter	2050677	•	-	-	-	-	-	-	-
Color filter/red filter (> 548 nm), PMMA	Inspector Flex red color filter	2050675	•	•	-	-	-	-	-	-
Visible block filter (> 730 nm), PMMA	Inspector Flex visible block filter	2061248	-	•	-	_	-	-	-	-
Optical NIR blocking filter to increase ambient light immunity	NIR blocking filter	2068812	-	-	-	-	-	•	-	-

Other mounting accessories

Sliding nuts

Description	Part no.	Inspector white	Inspectorinfrared	Inspector UV	LECTOR®62x ECO	LECTOR®62x	LECTOR®65x Flex	LECTOR®65x Dynamic Focus	CVS white
Sliding nut, M3, short	5324898	-	-	-	•	•	•	•	-
Sliding nut, M4, short	5324897	-	-	-	•	•	•	•	_
Sliding nut, M5, short	5324896	-	-	-	•	•	•	•	-

E-80 VISION | SICK 8015547/2013-05-06

Plug connectors and cables

Description	Model name	Part no.	Inspector white	Inspector infrared	Inspector UV	LECTOR®62x ECO	LECTOR®62x	LECTOR®65x Flex	LECTOR®65x Dynamic Focus	CVS white
Black AS-i flat cable for looping in the power supply to ID <i>pro</i> Ethernet sensors, sold per meter	ASI-LTGE-MW	6022463	-	-	-	-	•	-	-	-
M12 AS-i clip for connection on black AS-i flat cable	ASI-M12	6022472	-	-	-	-	•	-	-	-

Connecting cable (female connector-open)

• Connection type head B: cable

	Connection type head A	Special feature	Authorizations	Cable length	Part no.	Inspectorwhite	Inspector infrared	Inspector UV	LECTOR®62x ECO	LECTOR®62x	LECTOR®65x Flex	LECTOR®65x Dynamic Focus	CVS white
				3 m	6042772	-	-	-	-	•	-	-	-
	Female connector,	-	-	5 m	6042773	-	-	-	-	•	-	-	-
	M12, 17-pin, straight			10 m	6048817	-	-	-	-	•	-	-	-
Illustration may differ		Drag chain use	-	5 m	6045141	-	-	-	-	•	-	-	-
				2 m	6036555	•	•	•	-	-	-	-	-
	Female connector,			5 m	6036556	•	•	•	-	-	-	-	-
Illustration may differ	M12, 12-pin, straight	-	-	10 m	6037356	•	•	•	-	-	-	-	-
	Female connec-	Suitable for 2 A,		3 m	2070425	-	-	-	-	-	•	•	-
	tor, M12, 17-pin, straight,	adapted color coding of open conductor	Ecolab	5 m	2070426	-	-	-	-	-	•	•	-
	A-coded	heads		10 m	2070427	-	-	-	-	-	•	•	-
1	Female connector, M12, 12-pin, angled	-	-	5 m	6044448	•	•	•	-	-	-	_	-
The state of the s	Female connector, D- Sub, 15-pin, straight	-	-	2 m	2043413	-	_	-	•	•	•	•	-

E

Connection cable (female connector-female connector)

	Connection type head A	Connection type head B	Description	Cable length	Part no.	Inspector white	Inspector infrared	Inspector UV	LECTOR®62x ECO	LECTOR®62x	LECTOR®65x Flex	LECTOR®65x Dynamic Focus	CVS white
	Female connector, D-Sub, 9-pin, straight	Female connector, HRS, 6-pin, straight	Connection cable for CVS data transfer	2 m	6029801	-	-	-	-	-	-	-	•
66	Female connector, HRS, 6-pin, straight	Male connector, HRS, 6-pin, straight	Extension cable for CVS-M1	3 m	6028659	-	-	_	-	-	-	_	•

Connection cable (male connector-male connector)

	Signal type	Connec- tion type head A	Connection type head B	Special feature	Authoriza- tions	Cable length	Part no.	Inspector white	Inspector infrared	Inspector UV	LECTOR®62x ECO	LECTOR®62x	LECTOR®65x Flex	LECTOR®65x Dynamic Focus	CVS white
						2 m	6034414	•	•	•	-	•	-	-	-
		Male con- nector,	Male con-			3 m	6044400	•	•	•	-	•	-	-	-
	Ethernet	M12, 4-pin,	nector, RJ45, 8-pin,	-	-	5 m	6034415	•	•	•	_	•	-	-	-
		straight, D-coded	straight			10 m	6030928	•	•	•	-	•	-	-	-
		2 00000				20 m	6036158	•	•	•	-	•	-	-	-
		Male con-	Male con-			3 m	6029630	•	•	•	-	•	-	-	-
66	Ethernet	nector, M12, 4-pin, straight, D-coded	nector, RJ45, 8-pin, straight	Drag chain use	-	5 m	6035389	•	•	•	-	•	-	-	_
		Male con-	Male con-			2 m	6050198	•	•	•	-	•	-	-	-
	Ethernet	nector,	nector,	Drag chain	Ecolab	3 m	6050199	•	•	•	-	•	-	-	-
	Ethernet	M12, 4-pin, straight,	RJ45, 8-pin, straight	use	Ecolab	5 m	6050200	•	•	•	-	•	-	-	-
		D-coded	Straight			10 m	6050201	•	•	•	-	•	-	-	-
	Ethernet	Male con- nector, M12, 4-pin, angled, D- coded	Male con- nector, RJ45, 8-pin, straight	-	-	5 m	6039488	•	•	•	•	•	-	_	-
		Male con-	Male con-			2 m	6034420	•	•	•	-	•	-	-	-
	Ethernet	nector, M12, 4-pin,	nector,	-	-	3 m	6034421	•	•	•	-	•	-	-	-
0.0		D-coded	M12, 4-pin			5 m	6034422	•	•	•	-	•	-	-	-
		Male con- nector,	Male con-			2 m	6049728	-	-	-	-	-	•	•	-
	Ethernet	M12, 8-pin, straight, X-coded	nector, RJ45, 8-pin, straight	-	-	5 m	6049729	-	_	-	-	-	•	•	-
60	USB 2.0	Male con- nector, USB-A	Male con- nector, Micro-B	-	-	2 m	6036106	-	-	-	•	•	-	-	-

E-82 VISION | SICK 8015547/2013-05-06

Signal type	Connec- tion type head A	Connection type head B	Special feature	Authoriza- tions	Cable length	Part no.	Inspectorwhite	Inspector infrared	Inspector UV	LECTOR®62x ECO	LECTOR®62x	LECTOR®65x Flex	LECTOR®65x Dynamic Focus	CVS white
	Male con-	Male con-			1.5 m	6051163	-	-	-	-	-	•	•	-
USB 2.0	nector, M8, 8-pin,	nector, USB-	_	_	2 m	6051164	-	-	-	-	-	•	•	-
	straight, X-coded	A, 4-pin, straight			3 m	6051165	-	-	-	-	-	•	•	-

Connection cable (male connector-female connector)

	Connection type head A	Connec- tion type head B	Description	Special feature	Authoriza- tions	Cable length	Part no.	Inspectorwhite	Inspectorinfrared	Inspector UV	LECTOR®62x ECO	LECTOR®62x	LECTOR®65x Flex	LECTOR®65x Dynamic Focus	CVS white
80.00	Female connector, M12, 12- pin, straight	Male con- nector, M12, 12- pin, straight	-	-	-	2 m	6041763	•	•	•	-	-	-	-	-
	Female connector, M8, 4-pin, straight	Male con- nector, M12, 8-pin, straight	-	-	-	2 m	6042080	•	•	•	-	-	-	-	-
						0.35 m	2056184	-	-	-	-	•	•	•	-
						0.9 m	2049764	-	-	-	-	•	•	•	-
	Female connector,	Male con- nector, D-	To connection module	-	-	2 m	2055419	-	-	-	-	•	•	•	-
	M12, 17-	Sub, 15-pin,	CDx (except			3 m	2055420	-	-	-	-	•	•	•	_
Illustration may differ	pin, straight	straight	CDB650)			5 m	2055859	-	-	-	-	•	•	•	-
				Drag chain use		3 m	2061605	-	-	-	-	•	•	•	-
			4-pin for			1 m	6044574	-	-	-	-	•	-	-	-
\\\\\\\\\\\\\\\\\\\\\\\\\\\\\\\\\\\\\\	Female connector, M12, 17- pin, straight	Male con- nector, M12, 4-pin, straight	connecting one IDpro sensor, 17-pin to AS-i clip on black AS-i flat cable	Drag chain use	-	2.5 m	6044575	-	-	-	-	•	-	-	-
	Female	Male con-				2 m	6034417	-	-	-	•	•	•	•	-
Illustration may differ	connector, D-Sub HD, 15-pin, straight	nector, D-Sub HD, 15-pin, straight	-	-	-	3 m	6034418	-	-	-	•	•	•	•	-
				Suitable		3 m	6051194	-	-	-	-	-	•	•	-
	Male con- nector, M12, 17- pin, straight, A-coded	Female connector, M12, 17- pin, straight	To connection module CDB650	for 2 A, adapted color coding of open conductor heads	Ecolab	5 m	6051195	_	-	-	-	=	•	•	_

Female connector (ready to assemble)

	Connection type head A	Connection type head B	Part no.	Inspector white	Inspector infrared	Inspector UV	LECTOR®62x ECO	LECTOR®62x	LECTOR®65x Flex	LECTOR®65x Dynamic Focus	CVS white
	Connection inlay (female connector), D-Sub HD, 15-pin	-	6010019	-	-	-	•	•	•	•	-

Housing (ready to assemble)

Connection type head A	Part no.	Inspector white	Inspectorinfrared	Inspector UV	LECTOR®62x ECO	LECTOR®62x	LECTOR®65x Flex	LECTOR®65x Dynamic Focus	CVS white
Connection housing (male connector), D-Sub HD, 9-pin, 15-pin	6009438	-	-	-	•	•	•	•	-

Male connector (ready to assemble)

Connection type head A	Connection type head B	Part no.	Inspectorwhite	Inspector infrared	Inspector UV	LECTOR®62x ECO	LECTOR®62x	LECTOR®65x Flex	LECTOR®65x Dynamic Focus	CVS white
Connection inlay (male connector), D-Sub HD, 15-pin		6010020	-	-	-	•	•	•	•	-

Other connectors and cables

Description	Model name	Part no.	Inspector white	Inspector infrared	Inspector UV	LECTOR®62x ECO	LECTOR®62x	LECTOR®65x Flex	LECTOR®65x Dynamic Focus	CVS white
Converting 12-pin to 8-pin	T-splitter for Inspector	6034950	•	•	•	-	-	-	-	-

E-84 VISION | SICK 8015547/2013-05-06

Signal converters

Description	Part no.	Inspector white	Inspector infrared	Inspector UV	LECTOR®62x ECO	LECTOR®62x	LECTOR®65x Flex	LECTOR®65x Dynamic Focus	CVS white
Lighting trigger and NPN/PNP converter, to be installed in CDB620 and CDM420	2056990	-	-	-	•	•	-	-	-

Storage mediums

	Description	Part no.	Inspector white	Inspector infrared	Inspector UV	LECTOR®62x ECO	LECTOR®62x	LECTOR®65x Flex	LECTOR®65x Dynamic Focus	CVS white
Illustration may differ	MicroSD memory card with 2048 MB	4051366	_	-	_	_	•	•	•	_

Terminal and alignment brackets

	Description	Part no.	Inspectorwhite	Inspectorinfrared	Inspector UV	LECTOR®62x ECO	LECTOR®62x	LECTOR®65x Flex	LECTOR®65x Dynamic Focus	CVS white
4	Quick-action lock system	2025526	-	-	-	•	•	-	-	_
	Quick-action lock system	2016110	-	-	-	-	-	•	•	-

Terminal brackets

	Description	Model name	Part no.	Inspector white	Inspector infrared	Inspector UV	LECTOR®62x ECO	LECTOR®62x	LECTOR®65x Flex	LECTOR®65x Dynamic Focus	CVS white
Will But	Bar bracket with clamp pieces, bar, and adapter plate Inspector, rotatable on two axes	Universal adapter for inspector	1048400	•	•	•	-	-	-	_	-

Universal bar clamp systems

Description	Model name	Part no.	Inspectorwhite	Inspectorinfrared	InspectorUV	LECTOR®62x ECO	LECTOR®62x	LECTOR®65x Flex	LECTOR®65x Dynamic Focus	CVS white
Universal clamping bracket for rod mounting	Universal clamp bracket	2042802	-	-	-	•	•	-	-	-

Test and monitoring tools

	Description	Model name	Part no.	Inspector white	Inspector infrared	Inspector UV	LECTOR®62x ECO	LECTOR®62x	LECTOR®65x Flex	LECTOR®65x Dynamic Focus	CVS white
	Inspector Viewer for Inspector I-/P-/PI-series	VSPV-22222	2057556	•	•	•	-	-	-	-	_
	Color vision monitor, external operating unit including keyboard and monitor with 1.5" LCD color display, Hirose plug connector to CVS	CVS-M1	1026355	-	_	_	-	_	-	-	•

E

E-86 VISION | SICK 8015547/2013-05-06

Ε



Industrial vision cameras for flexible and powerful stand-alone solutions

SICK's line of IVC smart cameras are self-contained, stand-alone vision systems with an easy-to-use graphical user interface, enabling fast development for 2D and 3D applications. They combine imaging and analysis into one camera. These flexible, highperformance cameras provide tools for inspection, robot guidance, measuring and identification. With only one camera, you can perform any combination of advanced inspections and measurements to optimize production quality. The cameras support customized operator interfaces, and communication via I/O, serial and Ethernet.

Your benefits

- IVC-2D and IVC-3D are industrial, flexible, high-performance smart cameras. This gives you cost-efficient solutions to a vast spectrum of applications.
- IVC smart cameras are capable of advanced inspection, measurement and communication. This gives you reduced integration complexity and cost as one camera does it all.
- The graphical user interface is the same for both 2D and 3D, it is easy to use and is also available off-line.
 This saves you the cost for learning multiple software, shortens your application development time and makes support easy.
- IVC includes an OPC server and supports EtherNet/IP. This gives you simple interfacing with PLCs, robots and control systems.

F



Smart cameras

	General information
**	IVC-2D
	IVC-3D

F

General information Smart cameras




Image acquisition and analysis in one camera housing

The IVC-2D is a high-performance smart camera for flexible automation solutions. Rapid prototyping is ensured by the user-friendly IVC Studio software, giving the user quick and easy access to more than 100 powerful image processing tools. The self-contained camera features with image acquisition and analysis in one camera housing. Once configured, the camera works in stand-alone mode, without the need for a PC.

Top performance meets production demands

A powerful processor, optimized pixel processing in FPGA and advanced vision tools ensure that you never fail to inspect the object in time, even at the highest production speed.

Benefits of the IVC-2D

Rugged design for industrial environments

- Equipped with industrial lighting modules
- · Multiple inspections in one camera
- Industrial solutions with a complete set of accessories
- · Sub-pixel measurements

Examples:

- · Cap position and angle measurement
- Fill level inspection
- Precise measurements and verification of tolerances
- · Packaging and printing checked in one step
- · Type identification by bar code and 2D code tools

F

F-90 VISION | SICK 8015547/2013-05-06

IVC-2D applications

Thanks to the cross-functional toolboxes, the IVC-2D solves a wide range of applications in automotive, electronics assembly, pharmaceutical, food, and other industries.



Blisterpack inspection

Thanks to the ability to have any number of inspection regions, the smart camera is suitable for checking the shape of each pill in a blister pack.



Cap inspection

Advanced pattern matching algorithms enable fast positioning and accurate inspection of printed caps. Both print position and quality are checked at the same time.



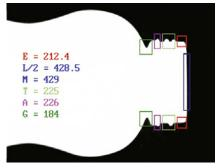
Multiple inspections

Flexible software enables multiple features to be inspected simultaneously, in this case cap tilt, fill level and label position.



Dimension control

Calibration and measurement tools allow accurate dimension measurements between edges, holes and other object features.



Precise measurements

Accuracy in the micrometer range can be reached using advanced sub-pixel measurement tools.

F



Industrially proven

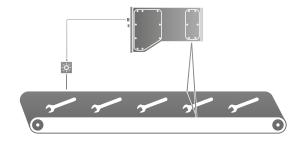
The IVC-3D is an industrially-proven smart camera designed to perform inspection, positioning and measuring of height profiles and 3D images. Applications where object contrast varies, or where height or volume is important can be reliably solved using the powerful and flexible toolbox.

A self-contained 3D camera

The IVC-3D is a self-contained, factory-calibrated smart camera that combines imaging, lighting and analysis into one rugged housing. The IVC-3D captures height differences, making it the preferred solution compared to traditional two-dimensional imaging for measurement or verification of non-flat dimensions and when the object and background have similar or varying colors.

Easy PC configuration and stand-alone operation

The IVC-3D is a smart camera in every aspect: easy configuration thanks to a graphical user interface, well-equipped toolbox and easy connection via I/O, serial and Ethernet interfaces. After programming, the IVC-3D can operate in stand-alone mode or as part of the factory network. The inspection results can be sent directly to the PLC or handling equipment and can be monitored via a web interface.



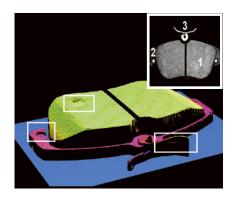
The IVC-3D scans height profiles into a 3D image as the objects move by on the conveyor.

F

F-92 VISION | SICK 8015547/2013-05-06

IVC-3D applications

The IVC-3D is used to solve a large number of applications within factory and logistics automation. The smart camera captures and analyzes both 3D images and single height profiles.

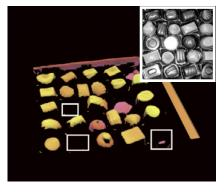


True shape inspection

The brake pad application is an example of several inspections being performed at one time:

- Surface defects
- · Height position of the plug
- Angle of the metallic spring


These features are very difficult to detect using 2D cameras, but with the IVC-3D the application is easy to solve in the graphical IVC Studio interface.



Contrast-independent inspection using 3D

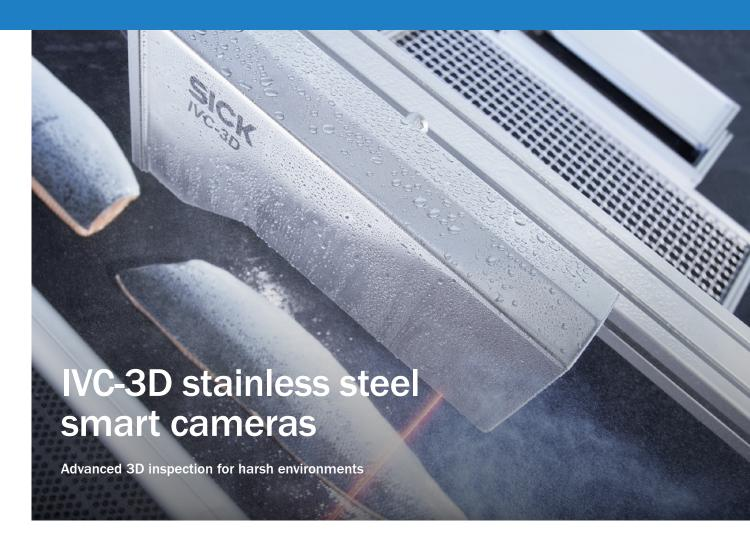
Verifying the content of a box of pralines requires a system that can check dark objects on a dark background. The IVC-3D is superior when there is low contrast. The praline application is an example of:

- · Correct 3D shape inspection
- Verification of individual praline position
- Missing praline detection by reliable height measurement



Calibrated 3D at production speeds

The factory-calibrated IVC-3D enables in-line inspection of continuous material flow. Special tools for height profile analysis make the solution accurate and fast. Verification of material position and product quality is done simultaneously with one stand-alone smart camera.



3D solution for food and beverage industry

The world's most proven 3D smart camera meets the tough challenges of the food and beverage industry. The IVC-3D stainless steel smart camera helps you ensure excellent product quality throughout the production process – even in harsh environments. This smart camera is specially designed for harsh environments and combines imaging, lighting and analysis in a single, rugged stainless steel housing.

Keep your lines up and running

The unique IVC-3D stainless steel smart camera enables your high-speed production processes to run smoothly, ensuring precise shape and volume measurements are obtained with instant response.

Easy to clean

Food grade stainless steel housing and PMMA windows make the IVC-3D stainless steel perfect for a wide range of applications in the pharmaceutical and food and beverage industries. The hygienic, IP 67-rated design is easy to clean. Integration is simple using the hose adaptor and hose accessories to cover the cables. ECOLAB certification ensures resistance to industrially used cleaning agents and disinfectants.

ECOLAB certification


- 28 days reaction time
- 20 °C temperature
- No swelling
- No embrittlement




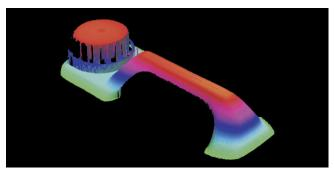
F-94 VISION | SICK 8015547/2013-05-06

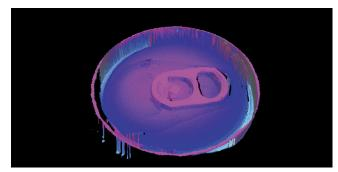
IVC-3D stainless steel applications

The IVC-3D stainless steel is used to solve applications in harsh environments within the food, beverage and pharmaceutical industries.









Rugged solutions for harsh operating conditions

3D imaging is ideal where height, shape and volume are important features in production. The IVC-3D makes high-speed production processes cost-effective and accurate.

High product quality and minimized packaging problems

The IVC-3D stainless steel is suitable for food production processes and easily measures features such as content, shape, volume and portions. With these unique capabilities, the IVC-3D enables manufacturers to optimize production costs and reduce waste.

Quality inspection

The IVC-3D smart camera records the 3D shape at high speed as the baked cakes pass by on the conveyor belt. The camera checks that there are no dents or missing chunks, and that the height, volume, roundness and diameter are correct. Fast detection of production errors enables production control, waste reduction and less downtime.

Reliable verification

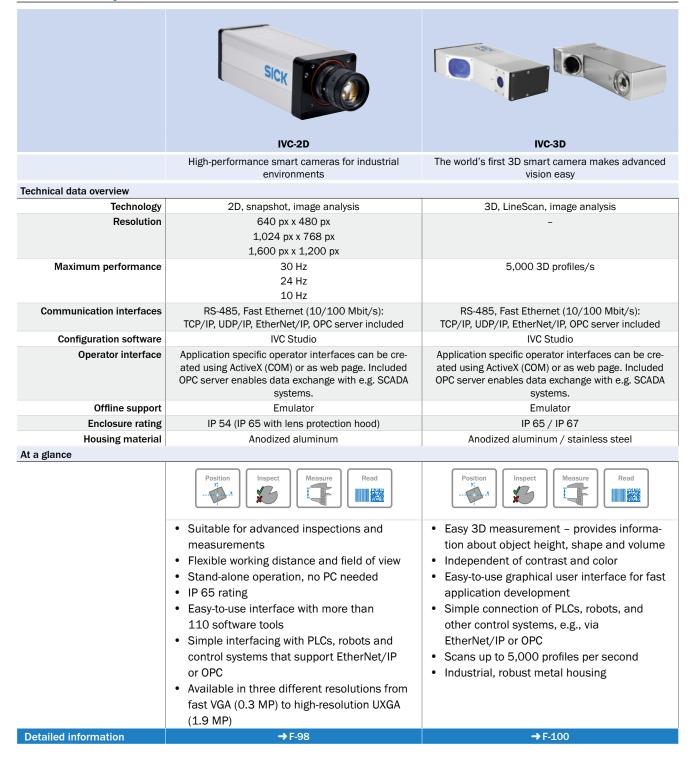
The IVC-3D smart camera locates the cap and verifies that it is correctly assembled, independent of cap color. For many package types, the measurements in 3D can be made relative to the rest of the package. This gives a correct result even if the container itself is slightly tilted on the conveyor. The IVC-3D provides ruggedness that is superior to any 2D solution.

F

F

F-96 VISION | SICK 8015547/2013-05-06

Product family overview



IVC-2D **Smart cameras**













Product description

The IVC-2D is a high-performance smart camera ideal for a variety of inspection and quality control applications. It combines imaging and analysis into one housing. The IVC-2D offers tools for inspection, robot guidance, measuring and identification. You can perform any combination of advanced inspections and measurements to optimize production quality using only one camera. It is easy to integrate with external devices, such as light and trigger sources, using

standard I/Os that are plug and play compatible with SICK sensors and camera accessories. For more complex applications, the camera can also send and receive data over RS-485, Ethernet and EtherNet/IP. The IVC-2D also supports customized operator interfaces using web, COM and an OPC server for easy monitoring. SICK also has a wide range of lighting modules for a complete solution.

At a glance

- Suitable for advanced inspections and measurements
- Flexible working distance and field of
- Stand-alone operation, no PC needed
- IP 65 rating
- · Easy-to-use interface with more than 110 software tools
- Simple interfacing with PLCs, robots and control systems that support EtherNet/IP or OPC
- · Available in three different resolutions from fast VGA (0.3 MP) to high-resolution UXGA (1.9 MP)

Your benefits

- The IVC-2D's flexibility ensures optimal setup for individual application needs
- The 1.9 MP resolution enables inspection of fine details with high repeatability
- IP 65 rating makes the system suitable for industrial environments
- · Easy-to-use interface ensures fast application development, saving time and reducing costs
- · The camera's OPC server and EtherNet/IP interface enable easy integration with PLCs, robots and control systems
- Stand-alone operation reduces installation complexity compared to PC-based vision
- · A wide range of camera-controlled lighting makes it easy to create a complete solution

(€□�

Additional information

Detailed technical data.....F-99 Ordering information.....F-99 www.mysick.com/en/IVC-2D

For more information, just enter the link or scan the QR code and get direct access to technical data, CAD design models, operating instructions, software, application examples and much more



F-98 VISION | SICK 8015547/2013-05-06 Smart cameras IVC-2D

Detailed technical data

Features

Task Positioning, inspection, measuring, reading						
Technology	2D, snapshot, image analysis					
Spectral range	Approx. 400 nm 750 nm					
Offline support	Emulator					

Interfaces

Operator interface	Application specific operator interfaces can be created using ActiveX (COM) or as web page. Included OPC server enables data exchange with e.g. SCADA systems.
Configuration software	IVC Studio
Data store and retrieve	Images and data can be stored to and retrieved from flash and external FTP servers
Communication interfaces	RS-485, Fast Ethernet (10/100 Mbit/s): TCP/IP, UDP/IP, EtherNet/IP, OPC server included
Digital inputs	4 program controlled inputs (1 trigger input), HIGH = 10 V 28.8 V
Digital outputs	3 B-type program controlled outputs, trigger output, total output load < 100 mA

Mechanics/electronics

Connectors	Ethernet: M12, 4-pin female, D-coded, RS-485: M12, 8-pin female, Power I/O: M12, 8-pin male
Connector material	Nickel plated brass
Supply voltage	24 V DC, ± 20 %
Current consumption	< 400 mA without output load
Enclosure rating	IP 54 (IP 65 with lens protection hood)
Protection class	II, III
Weight	505 g
Dimensions (L x W x H)	161 mm x 60 mm x 55 mm
Optics	C or CS-mount

Ambient data

Ambient operating temperature	0 °C +50 °C ¹⁾
Ambient storage temperature	-20 °C +70 °C ¹⁾

 $^{^{\}mbox{\tiny 1)}}$ Rel. humidity: 35 % ... 85 % , 95 % at storage.

Ordering information

Accessories available at www.mysick.com/en/IVC-2D

• Housing material: Anodized aluminum

Processor	Memory	Image sensor	Resolution	Maximum performance	Product name	Туре	Part no.
150 MHz	64 MB RAM, 16 MB flash	1/3" CCD, electronic shutter	640 px x 480 px	30 Hz	IVC-2D R	IVC-2DR1111	1040057
			640 px x 480 px	30 Hz	IVC-2D Standard	IVC-2DM1111	1027190
			040 px x 460 px	30 112	IVC-2D Reader	IVC-2DM1112	1029135
			1,024 px x 768 px		IVC-2D HighRes	IVC-2DM1121	1028407
800 MHz	128 MB RAM, 16 MB flash			24 Hz	IVC-2D HighRes Reader	IVC-2DM1122	1029136
		1/1.8" CCD,			IVC-2D UXGA	IVC-2DM1131	1054511
		electronic shutter	1,600 px x 1,200 px	10 Hz	IVC-2D UXGA Reader	IVC-2DM1132	1054512











Product description

The IVC-3D smart camera performs inspection, location, and measurement of objects in order to increase throughput, control production and perform quality control. Applications that once required complicated camera and illumination technology can now easily be completed with the world's first 3D smart camera. The factory-calibrated IVC-3D combines imaging, lighting and analysis into one housing. Using laser triangulation, the IVC-3D can see three

dimensions. Highlighting surface defects is done during image capture with tools that measure height, volume, and shape independent of contrast and color. As a result, previously difficult measurement tasks are now easily solved. The IVC-3D is easily configured via a PC user interface, and has serial and EtherNet/IP interfaces. The IVC-3D needs no PC after configuration, and can operate standalone or as part of the factory network.

At a glance

- Easy 3D measurement provides information about object height, shape and volume
- · Independent of contrast and color
- · Easy-to-use graphical user interface for fast application development
- Simple connection of PLCs, robots, and other control systems, e.g., via Ethernet/IP or OPC
- Scans up to 5,000 profiles per second
- · Industrial, robust metal housing

Your benefits

- · The IVC-3D makes advanced 3D shape inspections easy, enabling cost-efficient solutions
- Contrast-independent measurement provides greater reliability even at varying object color and when the object color is the same as the background
- Factory calibrated instantly providing true metric dimensions at production speed
- · The camera's OPC server and EtherNet/IP interface enables simple communication with PLCs, robots and control systems, making integration easy
- Stand-alone operation no PC is needed after configuration

(€□ ⊕ ECALAB

Additional information

Detailed technical data.....F-101 Ordering information.....F-103

www.mysick.com/en/IVC-3D

For more information, just enter the link or scan the QR code and get direct access to technical data, CAD design models, operating instructions, software, application examples and much more



F-100 VISION | SICK 8015547/2013-05-06 Smart cameras IVC-3D

Detailed technical data

Features

	IVC-3D 30	IVC-3D 50	IVC-3D 100	IVC-3D 200	IVC-3D 300
Task	Positioning, inspection, measuring, reading				
Technology	3D, LineScan, image analysis				
Working distance					
Anodized aluminum	208 mm 239 mm ¹⁾	195 mm 279 mm ¹⁾	265 mm 404 mm ¹⁾	306 mm 683 mm ¹⁾	282 mm 1,153 mm ¹⁾
Stainless steel	-	189 mm 273 mm ¹⁾	259 mm 398 mm ¹⁾	300 mm 677 mm ¹⁾	276 mm 1,147 mm ¹⁾
Example field of view (H x W)	30 mm x 50 mm	50 mm x 150 mm	100 mm x 200 mm	200 mm x 600 mm	300 mm x 1,000 mm
Width at minimum working distance	53 mm	134 mm	179 mm	436 mm	417 mm
Width at maximum working distance	59 mm	174 mm	255 mm	810 mm	1,297 mm
Maximum height range	31 mm	84 mm	139 mm	377 mm	871 mm
Light source	Visible red light (laser, 658 nm, ± 15 nm)				
Laser class	2M (IEC 60825-1: 2007)		2M (IEC 60825-1 : 2007) / 3B (IEC 60825-1 : 2007) (depending on type)	2M (IEC 60825-1: 2007)	
Imaging angle	53°		61°	58°	60.5°
Offline support	Emulator				

¹⁾ The specified values are valid for single device installations. Please see operating instructions for details.

Performance

	IVC-3D 30	IVC-3D 50	IVC-3D 100	IVC-3D 200	IVC-3D 300
Height resolution	0.015 mm	0.04 mm	0.05 mm	0.2 mm	1.2 mm
3D profile resolution	2,048 points				1,400 points

Interfaces

Operator interface	Application specific operator interfaces can be created using ActiveX (COM) or as web page. Included OPC server enables data exchange with e.g. SCADA systems.
Configuration software	IVC Studio
Data store and retrieve	Images and data can be stored to and retrieved from flash and external FTP servers
Communication interfaces	RS-485, Fast Ethernet (10/100 Mbit/s): TCP/IP, UDP/IP, EtherNet/IP, OPC server included
Digital inputs	3 program controlled inputs (1 trigger input), HIGH = 10 V 28.8 V
Digital outputs	3 B-type program controlled outputs, Total output load < 100 mA, trigger output
Encoder interface	RS-422
Maximum encoder frequency	2 MHz

Mechanics/electronics

	IVC-3D	30 IVC-3D 50	IVC-3D 100	IVC-3D 200	IVC-3D 300
Connectors		Ethernet: M12, 4-pin female, D-coded, RS-485: M12, 8-pin female, Power I/O: M12, 8-pin male, Encoder: M12, 5-pin male			
Connector material					
Anodized a	luminum Nickel plate	d brass			
Stainl	ess steel -	Stainless steel			
Supply voltage	24 V DC, ± 2	20 %			
Ripple	< 5 V _{pp}				
Current consumption	< 1 A withou	ut output load			
Enclosure rating					
Anodized a	luminum IP 65				
Stainl	ess steel -	IP 67			
Protection class	II, III				
Weight					
Anodized a	luminum 3.2 kg			4 kg	
Stainl	ess steel -	5.5 kg		6.7 kg	
Dimensions (L x W x H)					
Anodized a	luminum 294 mm x 6	9 mm x 163 mm		387 mm x 69 mm	x 163 mm
Stainl	ess steel -	311 mm x 103 m	m x 187 mm	404 mm x 103 mm	n x 187 mm
Optics	Fixed				

Ambient data

Shock load	15 g, 3 x 6 directions
Vibration load	5 g, 58 Hz 150 Hz
Ambient operating temperature	0 °C +40 °C
Ambient storage temperature	-20 °C +70 °C

F

F-102 VISION | SICK 8015547/2013-05-06

Smart cameras IVC-3D

Ordering information

Accessories available at www.mysick.com/en/IVC-3D

• Processor: 800 MHz

• Memory: 128 MB RAM, 16 MB flash

• Image sensor: CMOS

• Maximum performance: 5,000 3D profiles/s

Sub product family	Housing material	Window material	Product name	Туре	Part no.
IVC-3D 30	Anodized aluminum	Safety glass	IVC-3D 30	IVC-3D31111	1041205
		PMMA	IVC-3D 30, plastic windows	IVC-3D31112	1046810
IVC-3D 50	Anodized aluminum	Safety glass	IVC-3D 50	IVC-3D21111	1027538
		PMMA	IVC-3D 50, plastic windows	IVC-3D21112	1041710
	Stainless steel	PMMA	IVC-3D 50, stainless steel	IVC-3D21113	1050157
IVC-3D 100		Safety glass	IVC-3D 100	IVC-3D51111	1043579
	Anodized aluminum	PMMA	IVC-3D 100, plastic windows	IVC-3D51112	1046912
		Safety glass	IVC-3D 100, class IIIb / 3B laser	IVC-3D51121	1046868
	Stainless steel	PMMA	IVC-3D 100, stainless steel	IVC-3D51113	1050158
IVC-3D 200	Anodized aluminum	Safety glass	IVC-3D 200	IVC-3D11111	1027539
		PMMA	IVC-3D 200, plastic windows	IVC-3D11112	1042152
	Stainless steel	PMMA	IVC-3D 200, stainless steel	IVC-3D11113	1048004
IVC-3D 300	Anodized aluminum	Safety glass	IVC-3D 300	IVC-3D41111	1041204
		PMMA	IVC-3D 300, plastic windows	IVC-3D41112	1048269
	Stainless steel	PMMA	IVC-3D 300, stainless steel	IVC-3D41113	1049024

F



High-speed 3D for complete vision solutions in tough industrial environments

SICK high-end cameras are the ultimate cameras for the most versatile needs. With their unsurpassed 3D measurement speed combined with high data quality, and flexible MultiScan functionality, they are used in tough industrial environments worldwide. The high-end cameras provide vital object information, such as 3D shape, contrast, color, gloss, and surface defects – all at the same time – creating reliable solutions for demanding applications.

Your benefits

- High-speed and high-resolution measurement allow you to increase production throughput and still ensure product quality
- Get accurate size and position measurements in 3D regardless of an objects' height or color, ensuring reliable solutions
- Unique MultiScan technology lets one camera do the job of many, reducing costs for integration, maintenance, and accessories, creating costefficient solutions
- Designed for tough industrial environments to ensure a long and problemfree life time
- A wide product range allows you to optimize the performance and cost of your solutions



G-104 VISION | SICK 8015547/2013-05-06



High-end cameras

	General information
0000	Ranger
66	Ruler





Fast and Versatile

With its high speed and flexible configuration possibilities, the Ranger camera is a key vision component in 3D systems worldwide. It can be used to measure object height, shape and volume; to detect shape and contrast defects; or to provide all measurements needed for quality grading.

The Ranger generates 3D data at up to 35,000 profiles per second using laser triangulation and an external laser light source. The complete 3D calculation is done inside the camera and the ready-to-use 3D coordinates are sent directly to a PC. The field-of-view and height resolution are user-configurable by the selection of lens and laser arrangement. With an easy off-line procedure, the Ranger can be calibrated to deliver 3D measurements in millimeters for high-speed production.

The MultiScan technology allows one Ranger to do the job of several other cameras as it can measure a multitude of object features such as 3D, color, intensity, and laser scatter – all at the same time!

Typical applications

- Food portioning and grading
- · Electronics assembly verification
- · Components inspection
- Robot guidance
- Weld and glue bead inspection
- Tire inspection
- Road and railway inspection
- · Board grading in sawmills



3D VISION

G

G-106 VISION | SICK 8015547/2013-05-06

The Ranger family



Ranger C

High-speed 3D and MultiScan camera with CameraLink interface. Up to 30,000 profiles/s with 1,536 px resolution in 3D mode. Several 3D algorithms and MultiScan measurements with up to 3,072 px resolution available. Highly configurable via software parameters.



Ranger D

Pure 3D camera with Gigabit Ethernet interface with mid-speed performance of up to 1,000 profiles/s and 1,536 px resolution. Uses a high precision 3D algorithm with few parameters.



Ranger E

High-speed 3D and MultiScan camera with Gigabit Ethernet interface. Up to 35,000 profiles/s with 1,536 px resolution in 3D mode. Several 3D algorithms and MultiScan measurements with up to 3,072 px resolution available. Highly configurable via software parameters.



ColorRanger E

High-speed 3D, Color, and MultiScan camera with Gigabit Ethernet interface. Simultaneous 3D and RGB color measurements at up to 11 kHz. Several 3D algorithms and MultiScan measurements with up to 3,072 px resolution available. Highly configurable via software parameters.

ColorRanger - High-speed 3D and color in one camera

The ColorRanger provides more information about inspected parts than ever before. Knowing not only the 3D shape and the contrast of parts, but also their colors, allows for more reliable decisions and improved production quality. The ColorRanger



3D & COLOR

combines the functionalities of a 3D camera and a LineScan color camera with on-chip white balancing and spatial correction for high-quality color images.

With the ColorRanger, all data needed comes from one single camera, which reduces hardware and integration costs. The ColorRanger is the ideal choice for applications where both 3D shape and color texture matter.

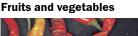
Application examples

Baked goods





3D image








RGB color

3D image

Electronics





RGB color

3D image





Gigabit 3D inspection for tough environments



Rugged and reliable

The Ruler camera is a perfect tool for in-line 3D-scanning applications and is used by machine builders and vision integrators in a wide range of industries. It has been designed for the tough environments of wood, steel and automotive and can operate down to a temperature of $-30\,^{\circ}$ C. It provides reliable 3D measurements based on the laser triangulation principle. The Ruler comes with built-in laser and optics and is enclosed in a rugged IP 65 housing, which makes it very easy to install and integrate.

The Ruler is available with different predefined field-of-view and provides an optimal image quality without any adjustments to the lens or laser. It is factory calibrated with 3D data given in metrics (mm) and can, in addition to 3D, simultaneously measure intensity and laser scatter.

Typical applications

- · Food portioning
- Random bin-picking
- · Road and railway inspection
- Log sorting in sawmills
- · Bulk volume measurement



3D VISION

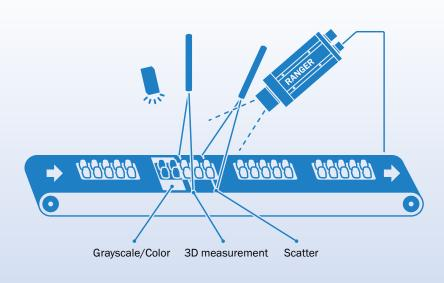


Ruler E

Rugged camera with built-in laser source for factory calibrated 3D via Gigabit Ethernet interface. Several 3D algorithms, grayscale and laser scatter measurements are available. Up to 10,000~3D profiles/s. 24~V~I/O and RS-422 for encoder input.

G

G-108 VISION | SICK 8015547/2013-05-06




MultiScan - measure it all at once

SICK's MultiScan technology combines the benefits of 2D and 3D imaging in one single camera. It allows for a multitude of simultaneous measurements that can be configured to the exact needs of a certain application. The Ranger MultiScan offers measurements for 3D, RGB color, contrast, and laser scatter. For each component, an external light source with the appropriate light characteristics is needed. The Ruler also has MultiScan capability, but is limited to 3D, intensity and scatter measurements using the built-in laser only.

In the Ranger, the components can be combined in any way, for instance using two 3D components to remedy occlusion. Each component has its own set of parameters (e.g., exposure time, gain, and binning). Due to this, each component can be tuned independently from the others to provide optimal image quality.

A MultiScan configuration is defined in a readable XML-file

with the desired measurement components listed. Based on this, the camera configures itself and dedicates one region of the sensor to each of the listed components. The specific data from each component is then provided in a multiple LineScan fashion.



In MultiScan, different parts of the sensor are assigned to different measurement components by software configuration.

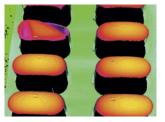
Blisterpack inspection using MultiScan technology



Grayscale imageFor reading identification codes



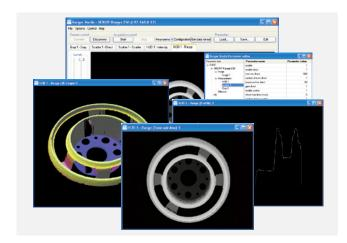
Scatter imageFor finding empty blisters



3D image For finding blister shape defects


G

Software



Ranger Studio

The Ranger Studio is a graphical user interface for configuration and evaluation of the Ranger and Ruler. It offers functionality to acquire and visualize 3D and MultiScan data with tools for zooming, profile viewing and interactive 3D rendering. It can be used to adjust camera parameters for best speed and image quality and the settings can be saved to the camera memory or to the file for usage in the final application.



Coordinator

Coordinator is a software tool to calibrate the Ranger in order to get 3D data in a metric coordinate system. It guides the user through the hand-held calibration operation with instant feedback on calibra-



EASY 3D CALIBRATION

tion accuracy. After completion, the result can be stored in the flash memory of the Ranger. The calibration can be performed in a few minutes and compensates both for lens distortion and perspective view.

3rd party vision software

The Ranger and Ruler can be used with a wide range of software packages for development of vision applications, for example: HALCON, LabVIEW and Scorpion. These packages offer a direct interface to camera control and data. This often reduces the integration effort since less traditional programming is needed to make a complete solution.

3D Camera SDK

Software integration of Ranger and Ruler into vision applications can be done using the iCon API. This offers functionality to configure and control cameras, setup and access data in frame grabbers, pre-process 3D and MultiScan data, for example in terms of calibration, rectification, and RGB-color registration. The iCon API is included in the 3D Camera SDK, together with the Ranger Studio and user manuals.



G

G-110 VISION | SICK 8015547/2013-05-06

Application examples



Shape and size control in 3D

3D data from the Ranger and Ruler is used to measure the size and shape of objects in a wide range of applications from large-scale applications down to detecting the finest details in the **Electronics industry**. The Ranger, for example, is used for component inspection to verify that each ball of the BGA is correct with micrometer precision.



Quality grading using MultiScan

In grading applications, it is very common that both shape and surface properties, such as contrast, gloss, scatter and color, need to be evaluated. In the **Wood industry**, the Ranger and Ruler are used for grading of boards and logs where they provide all measurements needed for both the dimension control and the detection of defects such as knots, cracks, and pitch pockets.



Object location in 3D

Finding the exact position of objects in a world coordinate system requires a 3D measurement system. Such information is essential for picking and guidance applications in the Robotics industry. The Ranger and Ruler are used for robot guidance and random bin-picking to get the picking coordinates in industries such as Automotive and Logistics warehouses.



Contrast-independent inspection

In applications with low contrast, such as on black rubber, or with a lot of contrast variation, the nearly contrast-independent 3D data from the Ranger and Ruler can simplify the image analysis dramatically. In the **Tire and Rubber industry**, the cameras are used for reliable detection of surface errors and verification of relief identification code on tires.



Volume and dimensioning

To optimize production lines to reduce waste and giveaway, the dimensions or the volume of the object need to be measured and controlled very precisely. Calibrated 3D measurements from the Ranger and Ruler are used in the **Food industry** for exact portioning of food such as meat and fish.





G-112 VISION | SICK 8015547/2013-05-06

Product family overview

	Ranger	Ruler
	Fastest 3D and MultiScan for advanced industrial solutions	Gigabit 3D vision for tough environments
Technical data overview		
Maximum performance	1,000 3D profiles/s 30,000 3D profiles/s 35,000 3D profiles/s	10,000 3D profiles/s
Grayscale measurements	v / -	✓
Color measurements	Red / green / blue / monochrome (without IR content) / near infrared (approx. 750 nm 950 nm)	-
Scatter measurement	v / -	v / -
Light source	-	Visible red light (Laser, 660 nm, ± 15 nm)
Factory calibrated	-	✓
Enclosure rating	IP 20	IP 65
Operating system	Windows 7, Windows XP Pro	Windows 7, Windows XP Pro
At a glance		
	Position Inspect Image: Measure	Position Inspect Measure
	 High speed 3D at unmatched speed and quality MultiScan technology to measure 3D, contrast, color and scatter at the same time Sensor resolutions of up to 1,536 pixels in 3D and 3,072 pixels in gray scale and color Full flexibility in configuration, working distance, and field of view In-machine 3D calibration tool Gigabit Ethernet and CameraLink interfaces 	 Factory calibrated 3D in millimeters at full production speed High accuracy 3D for measurement widths from 100 mm up to 1.5 m Capture 3D, gray scale, and scatter at the same time Easy to integrate without need for external lights Rugged housing for tough environments and operation down to -30 °C Remote operation over long cable distances with Gigabit Ethernet
Detailed information	→ G-114	→ G-118

G











Product description

Ranger offers full flexibility and can be configured for the most versatile needs. With its unsurpassed 3D measurement speed combined with high data quality, and flexible MultiScan functionality, it serves as a key vision component in inspection systems worldwide. Ranger extracts the true 3D shape of an object, regardless of its contrast or color. It is used to measure object height and

volume, to detect shape defects, and for quality grading and size sorting. With its unique MultiScan tool, a multitude of object features, such as contrast, gloss, and scatter can be measured at the same time. This enables reliable inspection results and more cost-efficient solutions since it only takes one Ranger to perform it all!

At a glance

- · High speed 3D at unmatched speed and quality
- MultiScan technology to measure 3D, contrast, color and scatter at the same time
- · Sensor resolutions of up to 1,536 pixels in 3D and 3,072 pixels in gray scale and color
- Full flexibility in configuration, working distance, and field-of-view
- In-machine 3D calibration tool
- · Gigabit Ethernet and CameraLink interfaces

Your benefits

- · High-speed and high-resolution measurement allow you to increase production throughput and still ensure product quality
- Get accurate size and position measurements in 3D regardless of an objects' height or color, ensuring reliable solutions
- Fully flexible field-of-view in combination with in-machine 3D calibration, provides dimensions in millimeters
- · Unique MultiScan technology lets one camera do the job of many, reducing costs for integration, maintenance, and accessories, creating costefficient solutions
- · The high level of flexibility and versatility of Ranger makes it an ideal choice for the most challenging tasks

 ϵ

Additional information

Detailed technical data...........G-115

www.mysick.com/en/Ranger

For more information, just enter the link or scan the QR code and get direct access to technical data, CAD design models, operating instructions, software, application examples and much more.



G-114 VISION | SICK 8015547/2013-05-06 High-end cameras

Detailed technical data

Features

	Ranger C	Ranger D	Ranger E	ColorRanger E
Task	Positioning, inspection,	measuring		
Technology	3D, LineScan, MultiScan	3D, LineScan	3D, LineScan, MultiScan	3D, LineScan, MultiScan, Color
Example field of view	Free of choice by lens s	selection		
Data synchronization	Free running, encoder triggered, external enable			
Grayscale measurements	<i>v</i> - <i>v</i>			
Scatter measurement	✓	-	✓	
Color measurements				
No IR pass filter	-			Red, green, blue, monochrome (without IR content)
IR pass filter	-			Red, green, blue, monochrome (without IR content), near infrared (approx. 750 nm 950 nm)
Spectral range	400 nm 950 nm			

Performance

	Ranger C	Ranger D	Ranger E	ColorRanger E	
Bit depth	8 bit				
Image sensor	CMOS				
Maximum performance	30,000 3D profiles/s	1,000 3D profiles/s	35,000 3D profiles/s		
Maximum color performance	-			13,000 RGB lines/s	
Maximum 3D and color rate	-			11,000 scans/s	
Maximum Hi-Res color rate	-			10,000 RGB lines/s	
Sensor rows available for 3D					
No IR pass filter	0 511			35 511	
IR pass filter	100 511	-	100 511		
Sensor resolution	512 px x 512 px / 1,536 px x 512 px (depending on type)				
3D profile resolution	512 px / 1,536 px (depending on type)				
Scatter resolution	512 px / 1,536 px (depending on type)	-	512 px / 1,536 px (de	pending on type)	
Standard color resolution	-			3 x 512 px / 3 x 1.536 px (depending on type)	
Pixel size	9.5 μm x 9.5 μm				
Standard color row pitch	-			38 µm	
Pixel matrix fill factor	60 %				
Maximum 3D height resolution	13 bits 1/16 pixel				
Optical center (row, column)					
C-Mount, 1/2"	(227, 256)				
C-Mount, 1"	(227, 768)				
Gray line resolution	512 px / 1,536 px (de	pending on type)			



Ranger

	Ranger C	Ranger D	Ranger E	ColorRanger E
IR filter	No IR pass filter / IR pass filter ¹⁾ (depending on type)	No IR pass filter	No IR pass filter / IR pass filter ¹⁾ (depending on type)	
Hi-Res Gray resolution	3,072 px / – (depending on type)	-	3,072 px / - (depending on type)	
Hi-Res pixel size (H x V)	$4.75~\mu m$ x $9.5~\mu m$	-	$4.75~\mu m$ x $9.5~\mu m$	
Hi-Res pixel fill factor	80 %	-	80 %	
Hi-Res color resolution	-			3 x 3,072 px / - (depending on type)
Color Hi-Res pixel size (H x V)	-			$4.75~\mu m$ x $20~\mu m$
Color Hi-Res row pitch	-			42 µm

 $^{^{\}mbox{\tiny 1)}}$ Pass filter, cutoff at 740 nm; on rows 100-511.

Interfaces

	Ranger C	Ranger D	Ranger E	ColorRanger E		
Configuration software	Ranger Studio					
Communication interface	CameraLink	Gigabit Ethernet				
Operating system	Windows XP Pro	Windows XP Pro Windows XP Pro				
Development environment	C++ (VS 2005/2008/2	C++ (VS 2005/2008/2010) or C				
Programming interface	iCon API					
Digital inputs	5 x TTL	4 x HIGH = 10 V 28.8	3 V			
Digital outputs	1 x TTL	1 x TTL level, 2 x B-type	, < 100 mA in total			
Encoder interface	5 V TTL RS-422					
Maximum encoder frequency	2 MHz					
Control of external illumination	5 V TTL					

Mechanics/electronics

	Ranger C	Ranger D	Ranger E	ColorRanger E
Connectors	Power I/O: Lemo 14- pin female, Camera- Link: Mini D Ribbon (MDR, 26 pin), female	Power I/0: M12, 8 pin r Ethernet: RJ45	nale, Encoder: M12, 8 pi	in female,
Connector material	-	M12: nickel-plated bras	s	
Supply voltage	12 V DC 24 V DC	24 V DC, \pm 20 $\%$		
Ripple	< 5 V _{pp}			
Power consumption	8 W	7 W		
Current consumption	1.25 A	0.8 A		
Standards (ROHS)	-	✓		
Enclosure rating	IP 20			
Housing material	Aluminum			
Housing color	Gray, varnished			
Weight	390 g	360 g		
Dimensions (L x W x H)	109 mm x 50 mm x 50 mm	125 mm x 52 mm x 52	mm	
Optics	C-Mount, 1/2" / C-Mou	nt, 1" (depending on typ	e)	



G-116 VISION | SICK 8015547/2013-05-06

High-end cameras Ranger

Ambient data

	Ranger C	Ranger D	Ranger E	ColorRanger E
Shock load	15 g, 3 x 6 directions			
Vibration load	5 g, 58 Hz 150 Hz			
Ambient operating temperature	+5 °C +50 °C 1) 2)	0 °C +45 °C 1)		
Ambient storage temperature	-20 °C +70 °C 1)			

¹⁾ Non-condensing.

Ordering information

Accessories available at www.mysick.com/en/Ranger

Sub product family	Maximum perfor- mance	MultiScan Technology	Sensor resolution	Scatter measure- ment	Hi-Res Gray resolu- tion	IR filter	Product name	Туре	Part no.												
			512 px x 512 px	~	-	No IR pass filter	Ranger C40	Ranger-C40412	1014218												
					_	No IR pass filter	Ranger C50	Ranger-C50412	1014216												
Ranger C	30,000 3D profiles/s	V	1,536 px x	V		IR pass filter	Ranger C50 IR	Ranger-C50422	1014223												
			512 px		3,072 px	No IR pass filter	Ranger C55	Ranger-C55412	1014217												
					3,012 px	IR pass filter	Ranger C55 IR	Ranger-C55422	1014224												
Ranger D	1,000 3D	_	512 px x 512 px	-	-	No IR pass filter	Ranger D40	Ranger-D40213	1040383												
Ranger D	profiles/s		1,536 px x 512 px	-	-	No IR pass filter	Ranger D50	Ranger-D50213	1040384												
			512 px x 512 px	~	-	No IR pass filter	Ranger E40	Ranger-E40414	1040378												
			1,536 px x 512 px									No IR pass filter	Ranger E50	Ranger-E50414	1040379						
Ranger E	35,000 3D profiles/s	V			.,	.,	.,	.,	,		.4	.,	.,	V	٠		IR pass filter	Ranger E50 IR	Ranger-E50424	1040381	
				512 px	512 px	512 px	512 px	512 px	512 px	512 px	512 px	512 px	512 px	512 px	512 px		3,072 px	No IR pass filter	Ranger E55	Ranger-E55414	1040380
					3,072 μχ	IR pass filter	Ranger E55 IR	Ranger-E55424	1040382												
			512 px x 512 px	~	-	No IR pass filter	ColorRanger E40	Ranger-E40434	1050266												
						No IR pass filter	ColorRanger E50	Ranger-E50434	1050267												
ColorRanger E 35,000 3D profiles/s	~	1,536 px x	1.536 px x	_	IR pass filter	ColorRanger E50 IR	Ranger-E50444	1050269													
			512 px	4/	2.072 ===	No IR pass filter	ColorRanger E55	Ranger-E55434	1050268												
					3,072 px	IR pass filter	ColorRanger E55 IR	Ranger-E55444	1050270												



 $^{^{\}mbox{\tiny 2)}}$ Camera housing temperature.











Product description

Ruler E is a perfect tool for in-line 3Dscanning applications. It is designed for tough environments, such as the wood and mining industries and will provide accurate 3D measurements even if the temperature drops down to -30 °C. The Gigabit Ethernet interface makes it suitable for remote operation over long cable distances. With its built-in light source and factory calibrated 3D data, it instantly provides true millimeter

measurements, which makes integration easier. In addition to high-speed 3D measurements, the Ruler E also provides gray scale intensity and laser scatter measurements that reveal more about objects, which allows for more reliable decisions. With a choice of analysis tools, PC performance, and combining data from several Rulers, you can adapt the solution cost and performance to your specific needs.

At a glance

- · Factory calibrated 3D in millimeters at full production speed
- High accuracy 3D for measurement widths from 100 mm up to 1.5 m
- · Capture 3D, gray scale, and scatter at the same time
- · Easy to integrate without need for external lights
- · Robust housing for tough environments and operation down to -30 °C
- · Remote operation over long cable distances with Gigabit Ethernet

Your benefits

- · High-speed measurement allows you to increase production throughput and still ensure product quality
- · Accurate size and position measurement in 3D, regardless of an object's height or color, creating reliable solutions
- · Simultaneously capturing 3D, scatter, and gray scale, allows for more reliable quality control and inspection
- · Factory calibrated 3D with built-in lighting instantly provides results in millimeters, which makes integration easy
- · Designed for tough industrial environments to ensure a long and problemfree life time

 ϵ

Additional information

Detailed technical data..........G-119 Ordering information.................G-120

→ www.mysick.com/en/Ruler

For more information, just enter the link or scan the QR code and get direct access to technical data, CAD design models, operating instructions, software, application examples and much more.



G-118 VISION | SICK 8015547/2013-05-06 High-end cameras

Ruler

Detailed technical data

Features

	Ruler E150	Ruler E600	Ruler E1200
Task	Positioning, inspection, measur	ing	
Technology	3D, LineScan		
Example field of view	50 mm x 150 mm	250 mm x 600 mm	250 mm x 1,200 mm
Field of view width	140 mm 185 mm	450 mm 820 mm	500 mm 1,550 mm
Working distance	160 mm 248 mm	415 mm 865 mm	280 mm 1,280 mm
Maximum height range	88 mm	450 mm	1,000 mm
Data synchronization	Free running, encoder triggered	, external enable	
Grayscale measurements	✓		
Scatter measurement	-	- / 🗸 (depending on type)	
Spectral range	Approx. 630 nm 690 nm		
Heating element	Without heating	Without heating / with heating	(depending on type)
Light source	Visible red light (Laser, 660 nm	, ± 15 nm)	
Laser class	2M (IEC 60825-1 : 2008-01)	2M (IEC 60825-1 : 2008-01) 3B (IEC 60825-1 : 2008-01) (depending on type)	
Factory calibrated	✓		

Performance

	Ruler E150	Ruler E600	Ruler E1200
Image sensor	CMOS		
Maximum performance	10,000 3D profiles/s		
Typical height resolution	0.05 mm	0.2 mm	0.4 mm
Sensor resolution	1,536 px x 512 px		1,024 px x 512 px
3D profile resolution	1,536 px		1,024 px
Scatter resolution	-	1,536 px	1,024 px
Gray line resolution	1,536 px		1,024 px

Interfaces

Configuration software	Ranger Studio
Communication interface	Gigabit Ethernet
Operating system	Windows 7, Windows XP Pro
Development environment	C++ (VS 2005/2008/2010) or C
Programming interface	iCon API
Digital inputs	3 x HIGH = 10 V 28.8 V
Digital outputs	2 x B-type, < 100 mA in total
Encoder interface	RS-422
Maximum encoder frequency	2 MHz

G

Mechanics/electronics

	Ruler E150	Ruler E600	Ruler E1200		
Connectors					
Without heating	Ethernet connector: Harting Push Pull, Power I/0: M12, 8-pin male, Encoder: female connector M12, 8-pin				
With heating	- Ethernet connector: Harting Push Pull, Power I/O: M12, 8 male, Encoder: female connector M12, 8-pin, Heating: M2 4-pin male				
Connector material	M12: nickel-plated brass, Ethernet: thermoplast/anodized aluminum				
Supply voltage	24 V DC, ± 20 %				
Ripple	< 5 V _{pp}				
Power consumption	7 W				
Current consumption	< 1 A				
Enclosure rating	IP 65				
Housing material	Aluminum				
Housing color	Gray, varnished				
Window material	AR-coated, float glass				
Weight	5.1 kg 7 kg				
Dimensions (L x W x H)	420 mm x 107 mm x 163 mm				

Ambient data

	Ruler E150	Ruler E600	Ruler E1200	
Shock load	15 g, 3 x 6 directions			
Vibration load	5 g, 58 Hz 150 Hz			
Ambient operating temperature	0 °C +40 °C 1)	$-30~^{\circ}\text{C} \dots +40~^{\circ}\text{C}^{\text{1}}$ (depending on type)		
Ambient storage temperature	-30 °C +70 °C ¹)			

¹⁾ Non-condensing.

Ordering information

Accessories available at www.mysick.com/en/Ruler

• Maximum performance: 10,000 3D profiles/second

Sub product family	Sensor resolution	Laser class	Heating element	Scatter measurement	Product name	Туре	Part no.
Ruler E150	1,536 px x 512 px	2M	Without heating	-	Ruler E150	Ruler-E4111	1044434
Ruler E600		2M	Without heating	-	Ruler E600	Ruler-E2111	1029237
				V	Ruler E600 S	Ruler-E2112	1029238
	1,536 px x 512 px	3В	Without heating	-	Ruler E600 B	Ruler-E2121	1028042
	012 px			~	Ruler E600 SB	Ruler-E2122	1029239
			With heating	-	Ruler E600 HB	Ruler-E2221	1050303
Ruler E1200	1,024 px x 512 px	2M	Without heating	-	Ruler E1200	Ruler-E1111	1028041
				V	Ruler E1200 S	Ruler-E1112	1029230
		3B	Without heating	-	Ruler E1200 B	Ruler-E1121	1029233
				~	Ruler E1200 SB	Ruler-E1122	1029234
		2M	With heating	-	Ruler E1200 H	Ruler-E1211	1029231
				~	Ruler E1200 SH	Ruler-E1212	1029232
		3B	With heating	-	Ruler E1200 HB	Ruler-E1221	1029235
				✓	Ruler E1200 SHB	Ruler-E1222	1029236



G-120 VISION | SICK 8015547/2013-05-06





SICK at a glance



Leading technologies

With a staff of more than 5,800 and nearly 50 subsidiaries and representations worldwide, SICK is one of the leading and most successful manufacturers of sensor technology. The power of innovation and solution competency have made SICK the global market leader. No matter what the project and industry may be, talking with an expert from SICK will provide you with an ideal basis for your plans - there is no need to settle for anything less than the best.



Unique product range

- · Non-contact detecting, counting, classifying, positioning and measuring of any type of object or media
- · Accident and operator protection with sensors, safety software and services
- · Automatic identification with bar code and RFID readers
- · Laser measurement technology for detecting the volume, position and contour of people and objects
- · Complete system solutions for analysis and flow measurement of gases and liquids



Comprehensive services

- · SICK LifeTime Services for safety and productivity
- · Application centers in Europe, Asia and North America for the development of system solutions under realworld conditions
- · E-Business Partner Portal www.mvsick.com - price and availability of products, requests for quotation and online orders

Worldwide presence with subsidiaries in the following countries:

Australia Belgium/Luxembourg Brasil

Ceská Republika Canada

China **Danmark** Deutschland España France **Great Britain**

India Israel

Italia Japan

Nederland Norge Österreich Polska România Russia Schweiz Singapore Slovenija South Africa South Korea Suomi

México

Sverige Taiwan Türkiye

United Arab Emirates

USA

Please find detailed addresses and additional representatives and agencies in all major industrial nations at www.sick.com

